

# 2012 RODUCT CATALOG











Seating • Tables • Desks • Cubicles • Storage



Immediate delivery of every product from our US warehouses.

standards.

Reliable service backed by a customer service department that is committed to your satisfaction.

Smartly designed products with a focus on features and value.





























oing green was the natural progression for OFM, Inc. With an affinity for the purity of the earth, we took a close look at our carbon footprint and made every effort possible to reduce it. After recently installing a 250-kilowatt system made up of 1,042 solar panels on the roof of our main headquarters in Holly Springs, North Carolina, we are now carbon-neutral. We are certified by the state as a Renewable Energy Facility.

We have made large strides in our efforts to offer more ecofriendly products with sponsored certification like the Greenguard® Certification for Children & Schools. We've created a complete line of products designed to the strictest green specifications. Incorporating reusable, recyclable and recycled materials into the products we manufacture is a rewarding privilege that we will continue to appreciate. This guarantees products with low chemical emissions. At the same time, we hold these products to our same high standards of quality and price, making sure you get nothing but the best.

It is very exciting to know that with continued persistence and directed ambition, our contributions to this world can far surpass our consumptions.









Blake Zalcberg, COO

When OFM, Inc. was started in 1995, the term "green" was not used in everyday language. Now "being green" is just a fact of life and one that OFM takes very seriously, not just with talk, but with actions. From the top of our roof to the inside of our building, OFM has continuously strived to have as little impact on the environment as possible. As we continue to grow, so does our focus on helping the environment. There are plans to double the size of our Solar Array in the year 2012 which will help the State of North Carolina expand it's grid by gaining additional energy from a renewable source.

When we look at where we started, out of the third floor of my family's house, to where we are now, we are constantly striving to become a bigger part of the larger society around us. To be a company that people can look to as early adopters of the "green" movement, we practice what we preach.

 $\mathbf{4}$ 

Today's offices have many complex and diverse requirements. Different people have different needs. Knowing this, OFM has expanded our offerings to include furniture for the basic office to the executive suite and everything in between. Always keeping an eye on style and making it an affordable option for everyone.

OFM continues to provide better and faster ways for you to get information about our products. You will see QR Codes throughout this catalog that when scanned by a 'Smart Device', will bring you to either an instructional video or technical information on that product.





Desks & Tables Pages 8-23

Pedestal Desks, Panel End Desks, Laminate Desks, Utility Tables, Conference & Meeting Tables, Reception Room Tables, Café Height Tables, Multi-Purpose Tables



Pages 36-39

RiZe Panel Systems Privacy Stations, Workstations, Accessories, Floor Panels & Components



Stack Seating Pages 60-65

Big & Tall, Multi-Purpose Chairs, Folding Chairs, Café Height Chairs, Student Chairs, Accessories



Reception Stations Marque Reception Stations, Pages 24-29

Marque Plexi Reception Stations, RiZe Reception Stations



Modular Furniture Pages 30-35

Privacy Stations, Workstations, Credenzas, Training Tables, Trapezoid Tables, Corner Tables, Multi-Purpose Stands, Mobile File Pedestals, Peninsula Desks, Standard Desks,



Group Seating Pages 40-49

Net Seating, ReadyLink™, Cluster Table, Retro Bench



Reception Seating Pages 50-59

InterPlay Series, Uno Series, Single Seating, Big & Tall



Task Seating Pages 66-93

ComfySeat, Ergonomic, Multi-Function, 24-Hour, Storage Solutions X5, X5 Lite, Work Stations, Wire Shelving, Big & Tall, Stools, Recliner, Basic Mesh, Executive — Leather, Leatherette, Fabric & Mesh, Stars & Moon Series



Pages 94-99



Product Specifications Pages 100-145

Limited Lifetime Warranty Page 146

Product Index Page 147







The Venice Series consists of 3 very stylish models. An Executive desk with a return that can be positioned on the right or left side that increases desktop space, and a storage cabinet with 2 position-adjustable interior shelves behind each door. The bonus mobile CPU holder that stores under the desk comes with every desk unit. All models are 'no tools required assembly'.

Finished in your choice of thermofused laminate in Cherry or Walnut, with Maple and Graphite as special order.

Durable, classic and stylized, it's the perfect combination for making a grand statement in your office space.

Specifications for the Venice Series can be found on page: 101.











Specifications for the Milano Series can be found on page: 101.



The Milano Series is a multi-piece contemporary line with the ability to furnish an entire office. It has 6 pieces that work perfectly together to ensure a cohesive look. Shown here with the InterPlay Social Seating Series, you can see how diverse it truly is.

The Milano Series requires no tools to assemble which makes for quick installation.









Graphite and Walnut are special order.

Standard in-stock

laminate

Maple.

finishes are Cherry and







Model GT4794 Glass Top Conference Table is Special Order. See specifications on page 105.



The Executive Series consists of 7 models that include 6 panel end desks in different sizes and a credenza. All are covered with 1° thick high-pressure laminate tops in your choice of a Cherry or Gray Nebula finish. Heavyduty 16-gauge steel construction ensures long-lasting confidence that this series will hold up over time.

With features like full ball bearing suspension drawers, a scratch resistant powder coat paint finish, roll-formed front edge top and wire grommets, this series comes ready to work for you.



Standard in-stock laminate finishes are Cherry and Gray Nebula.


Specifications for the Executive Series can be found on page: 103.




Desks: Teacher's Desks: 66360, 66348, Sales Desk-66242, Single Pedestal Desk-66366, L-Shaped Desk with Left Return—66366L, L-Shaped Desk with Right Return—66366R













locking drawer units.



Our 17-piece Mesa Series consist of desks, training tables and accessories all made from 16-gauge steel and have the same durable scratch-resistant powder coated paint finish that is on many of our best products. The 1-1/4" thick high-pressure laminate top, edged with gray 9mm t-mold banding, comes standard. Leveling glides on the round steel legs ensure a great installation. The two pedestals in the series are available in box/file and box/file/file full ball bearing suspension central







Specifications for all the Conference and Meeting tables can be found on page: 104.

16

With requests for more styles and shapes to express personal tastes in the conference room and meeting areas, we've answered with 5 exceptional choices.

Each are made with durable, lasting materials and a variety of virtually maintenance-free laminate finishes.

The Modular Conference Table (55118) to the left is a 'no tools required' assembly table.

The Racetrack style table (T4896RT) below comes in 72" and 96" lengths.





The small Round Meeting Table (55129) fits the need of having the right sized table for the right space.

Our Library Table (LIB4896) to the right is perfect for the school or casual office that wants to add a little elegant functionality to a space.

Each table has it's own distinctive intention and can be personalized with many choices of laminate finishes and sizes.








- Contemporary designs
- Adjustable leveling glides
- Two-piece top on: Mesh Base models Library models
- Three-piece top on: Modular Table
- High-pressure laminate tops (not on model 55129)
- T-mold edge banding on: Mesh Base models Racetrack models Library models
- Wire grommets—55118
- Easy-to-assemble



## Utility Table | Models: UT2448, UT2460, UT3048, UT3060



The Utility Table must live up to many expectations. Of course, it has to be diverse, but it should also be attractive and have the ability to blend into and stand out in any space it is used in. Shown here in two different applications, it's easy to see that this table is very adaptable. Four sizes and three high-pressure laminate top

> finishes, scratch-resistant paint, leveling glides and 15-gauge steel construction.... a combination of qualities that make this Utility Table perfect for the office, library, school or industrial setting.





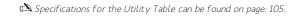





















ET Models-3-Corner Black Legs




Black Sled Legs



Every reception room needs to be given its own personality and these tables are made to do just that. They are offered in 3 sizes with a choice of 2 leg styles and colors.

The 1-1/4" thick high-pressure laminate tops come in 4 finishes including Cherry, Mahogany, Oak and Gray.





The Profile Table Series is unique to OFM. Conceived with a designer's eye and executed to style perfection. Each has clean lines, a recognizable shape and a distinctive influence. Originally designed to compliment the Uno Series, we now see much more potential for them. Partner them with OFM furniture or let them find a home amongst your existing pieces. The 3 laminate choices and 4 tables sizes will make incorporating them into your space





Specifications for the Profile Tables can be found on page: 106.







The simplicity of the Profile

Table is its best feature. Add

color and texture choices and

you have a table series that

will make a big statement.

Laminate Finishes:

to that, these 3 laminate







▲ Featured Table Model CBLT24RD

OFM's Café Height Table Series offers three contemporary models made with quality craftsmanship. Perfect for the breakroom or even the local café.

The 24" and 30" round or square, 1-1/4" thick high-pressure laminate tops have a black, 3mm T-mold edge banding that protects it from damage.

Choose the style that best suits your style.

All the tables can be purchased with complimenting chairs.



The unique 'flip-top' lever feature is available on the FT and CFT Table Series.





Finishes are for the Café Height and Multi-Purpose tables.



Model CCLT30SQ Shown with Moon Café Chai-338C




Model CFT24RD Shown with Stars Café Chair—328S

All table bases can be purchased separately. See page 115 for specifications.



Specifications for the Café & Multi-Purpose Tables can be found on pages: 106, 107 & 115.



Model MT36RD

All table bases can be purchased separately. See page 115 for specifications.

Model FT42RD

Specifications for the Multi-Purpose & Café Tables can be found on pages: 106, 107 & 115.



Our Multi-Purpose and Café Height tables are part of the same family and work perfectly together or on their own. The Multi-Purpose tables come in a 36" & 42" round or square top and the same choice

of 4 laminate finishes — Cherry, Oak

to be nested and stored away easily.

The 'flip-top' feature allows the FT tables

Gray nebula and Mahogany.





The OFM Marque Reception Station has taken the industry by storm. One of our best selling models, it continues to evolve and impress. With the ability to go from a 'add on unit' model 55295, it can grow as your business grows. A true value that comes with the OFM Limited

With finishes like Cherry, Maple and Walnut, the

- 28.75" work surface height
- 19.75" work surface depth
- 45.50" transaction top height
- 13" transaction top depth
- Black frame special order
- Wire management cutouts
- finished self edge









Triple-Unit-55293-Walnut (shown with Mobile File Pedestal-55106)







# Marque Plexi

The Marque Plexi Reception Station mirrors it's sister station in that it offers the same 5 sizes and laminate finish choices, but with one difference — a translucent 'plexi' front panel at the top of the station. This differentiating feature sets it apart and gives you the ability to add the extra style you are looking for. They are available in a Cherry, Maple and Walnut finish.

- Thermofused melamine finished self edge
- 28.75" work surface height
- 19.75" work surface depth
- 45.50" transaction top height
- 13" transaction top depth
- · Black frame special order
- Wire management cutouts
- No tools are required for assembly











Specifications for the Marque Plexi Reception Station can be found on page: 108.





Reception stations come in many forms and the RiZe L & U-shaped poly-top stations are our response to your request for a simple but high-quality changing needs of a space.

They can be covered in your choice of Beige or Gray Vinyl, with Burgundy, Grape and Dark Blue fabric as a special order.













Coverings


Poly Screen



In-stock Vinyl Coverings




- Freestanding desk(s) included with all models
- 2 L & U-shaped station sizes
- 2 wood finishes
- Durable steel base with silver frame (black frame special order)
- Scratch-resistant powder coated paint finish
- Easy to clean vinyl
- No tools required for assembly



The charm of the RiZe Reception Station is that it is movable. In just a few minutes it can be repositioned and ready to use. The adjustable leveling glides help you to complete the move.







Specifications for the RiZe L & U-Shaped Reception Stations can be found on page: 109.

Cherry/Silver

Maple/Silver

## Modular Furniture | Models Shown: Mobile File Pedestal—55106, Quarter Round Table—55107, Round Meeting Table—55129, Peninsula Desk—55144, L-Shaped Workstation—55177, RiZe Panels

mod·u·lar [moj-uh-ler] — noun







# Modular

Correctly named for it's ability to be diverse, interchangeable, expandable and creative, our Modular Furniture is made up of multiple sizes of desks and tables, study carrels, privacy stations, pedestals, a credenza, a multi-purpose stand and optional accessories.

You can create just about any configuration you need by utilizing different components, all designed with an innovated technology that makes for a 'no tools required' assembly. Personalize your space with any or all of the Modular Furniture Series.







Specifications for the Modular Furniture Series can be found on page: 110-114.













Training Table-55220

Privacy Station-55148

Mobile File Pedestal - 55106



Credenza-55135

Corner Table-55107





Training Table-55111

L-Shaped Desk-55196

Study Carrel-55102



Corner Table-55245

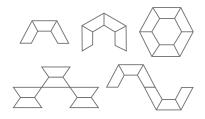


Multi-Purpose Stand—LCS-100



It's all in the shape.

Such a simple design, the Trapezoid Tables with their numerous configuration possibilities, fit seamlessly into the Modular



Series. Standard features include 16-gauge steel construction with a durable powder-coat finish, wire management grommets, locking carpet casters and the 'no tools required assembly' seal.





Model: 55248 = 24" x 48"

55260 = 24" × 60"









Cherry/Black Maple/Black

Specifications for the Trapezoid Tables can be found on page: 113.

Poly Screen Beige Vinyl Gray Vinyl Cherry/Silver Maple/Silver

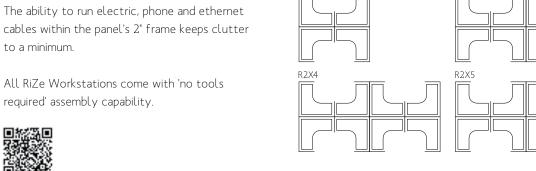


Specifications for the RiZe Workstations can be found on page: 117.



The RiZe Workstations are private cubicles that come with a freestanding desk, keyboard tray, and panels. You'll have a choice between solid The ability to run electric, phone and ethernet cables within the panel's 2" frame keeps clutter

required' assembly capability.



RiZe Workstations



Specifications for the RiZe Privacy Stations can be found on page: 116.



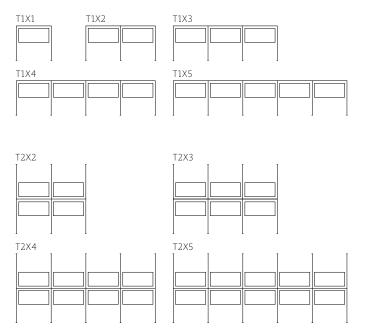
The RiZe Privacy Stations are a practical solution for the private, semi-private or shared workspace. Easily linkable, they can be configured and reconfigured at any time. The 'no tools required' assembly makes it simple to expand your space by adding additional units.

Each station comes complete with a freestanding desk and panels. Optional mobile file pedestal (55106) is available for each station.



36

RiZe Privacy Stations



Poly Screen Beige Vinyl Gray Vinyl Cherry/Silver Maple/Silver



and poly-windowed 47" and 63" tall panels. to a minimum.









Cherry/Silver Maple/Silver

RiZe's 3 accessories consist of hanging open shelves, hanging cabinets with doors (both come in 2 widths), and an under-shelf task light. All models are designed to work with and compliment the RiZe Floor Panels and Workstations.

Standard finishes are Cherry and Maple with Graphite and Walnut as special orders.

Both shelf styles can fit a standard size binder.



▲ Hanging Open Shelf Models: 55185 & 55285

Open Shelf = 100 lb. weight capacity Hanging Cabinet = 125 lb. weight capacity

## RiZe Floor Panels & Components







PG6325



PG4725





P4725



Special Order Fabric Coverings

Poly Screen

Standard Vinyl Coverings





PG63

P6325





• 7 bold colors · 3-, 4- or 5-unit lengths

- Optional 19.75", frosted tempered-glass table
- Weight capacity of 250 lbs. per seat

NET is a unique and diverse product that is exclusive to OFM. We have developed it to appeal to both indoor and outdoor applications.

Made with a sturdy steel mesh that is specially treated to resist rust and fading, it is Greenguard® Children and School Certified.

The optional glass table can be placed in any position on the beam.

















NB-4G

NET Series Beam Seating | Models: 3-Unit Beam—NB-3, 3-Unit Beam with Glass Table—NB-3G

40

Net 3-Unit Beam-NB-3



Orange Red Sky Blue Yellow

NB-5G

The NET Series also includes 2 table sizes and 4 single seating styles that are made with the same sturdy steel mesh that is specially treated to resist rust and fading. They are all indoor/outdoor capable. The 2 sizes of glass top tables can be purchased with the chairs or separately. Make a big, bold statement when you choose

the NET Series to furnish your environment.

- 7 vibrant seat color choices
- Gas lift available on model N102
- Easy to assemble




















- NGT-1 = 27.50" D x 29.50" H
- NGT-2 = 17-75" D x 23.50" H
- Indoor/outdoor use
- 1/2" thick frosted-tempered glass
- Sturdy steel frame
- Weighted steel floor base
- Weight capacity of 100 lbs.
- Easy to assemble





Specifications for the Single Seating & Tables can be found on page: 120.

Our ReadyLink™ is your affordable option for linked group seating in the auditorium, classroom or waiting area. Sold as 4 models, including 2 arm styles, you can add as many as you want to create the configuration you need. Two models (211T & 212T) were used to make up the example shown here.

- · Strong steel powder coat painted frame
- Durable poly shell back
- Textured, easy-toclean vinyl covering
- Optional arm with and without tablet
- Can be secured to the floor to prevent movement
- Spring-loaded seats flip-up when not in use (shown down in photo).





Tablet size is 10" W  $\times$  12" L  $\times$  2" D, made of durable plastic with a patterned writing surface. Tablet stores in arm until needed.

Alternate open arm style without tablet shown below.













▲ Leveling Glides

Connector

▲ Row Starter Open Arm Chair—212

• Steel auto-return

• Permanent installation option

24" x 48" Stainless Steel Tops—1004, With Stainless Steel Seats—1004-SS

30" x 48" Stainless Steel Tops—1005, With Stainless Steel Seats—1005-SS



There are 6 table top finishes and 6 seat colors to choose from including stainless steel for both.

Cluster Table

30" x 48" durable laminate or stainless steel tops

and fireproof seat & frame

swivel seats



Weather has always been an obstacle for furniture to overcome... until now.





Variety of Seat and Table Top Colors



Cluster Table Group Seating | Models: 24" x 48" Laminate Tops—1002, With Stainless Steel Seats—1002-SS

30" x 48" Laminate Tops—1003, With Stainless Steel Seats—1003-SS

The Cluster Table,

with it's steel frame

and seats, is by no

means a lightweight

when it comes to

indoor/outdoor

furniture. It is as comfortable in the

cafeteria, breakroom

or classroom as it is

at the playground,

space. The stainless

the best option for

steel table top is

park or public

outdoor use.









Specifications for the Cluster Tables can be found on page: 121.



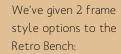


W = End support -

Use both styles to







- M = Middle support enter both sides
- enter 1 side

complete your look.



 Waterproof and fireproof black steel frame

W. WWW.

• 1/2" thick plywood seats covered in highpressure laminate



- Adjustable foot glides standard
- Permanent installation option



Specifications for the Retro Bench can be found on page: 121.





The InterPlay Social Seating Series is the wave of the future for how people work and meet.

OFM is proud of our newest sensation.

Whether used in the private office, training room or hotel lobby, the InterPlay Series is the element that gets you there.





Geometrix Colors:









Tablet Colors: Bronze (top) Tungsten (bottom)























All spaces are not created equal, nor should they be. The Uno Lounge Chair is one simple design that meets the expectations of many.

Design, style and textile variety make Uno the versatile chair for your space.

The Uno Lounge Chair is covered in your choice of 8 colors from the Geometrix pattern series and accented with chrome-finished sled base legs with leveling glides. Whether it be in the hotel lobby, corporate reception area, office meeting space or the executive office, Uno is here to stand out.



Specifications for the Uno Series can be found on page: 122.









Like all good ideas, they can't be confined for too long. The Uno Series has grown to include 3 additional pieces. There is the Pillow Back Seat, the Backless Seat and the Wedge Seat. Coordinate style and coverings to make a smooth transition between models. Built with sturdy steel construction and made to last, they are perfect for the office, reception room or meeting area. With more choices, more value, more style, the Uno Series can be tailored to fit your needs.

Take the time to invite Uno into your space.



We've taken on the responsibility of expanding our line to produce a chair that can be used by people of many body types.

With models that have a weight capacity from 250 to 400 lbs., we have the right chair for the right person. They can be covered in a variety of fabric and anti-microbial/anti-bacterial vinyl colors.





• 3" thick foam seat & back — 403's & 405's

• 4" thick foam seat & back — 407's & 409's

• Optional ganging bracket available (GB)


Fully upholstered back

• 17-gauge, 1-1/2" oval, black steel tube frame



Capturing an audience is easy when you have the right products. OFM's continued presence in the reception seating arena has kept us aware of trends and the growing needs of these spaces. Strong, sturdy, beautiful, versatile... all requirements for a successful product line.

























Specifications for models 403, 405, 407, 409 & 503-L can be found on page: 123.

▲ 407-VAM

▲ 409



58

Manor Series Models: 404 404-VAM 404-C 408 408-VAM 408-C

C = Café Height VAM = Anti-microbial/ anti-bacterial vinyl

The Manor Series of reception and café height chairs offers more textile and color choices than you can count. Stylish and affordable the perfect combination for a successful room.

Shown here in 2 colors and patterns from the Elements In-Stock Textile Upgrade Program.



## elements by ofm inc.

- Waterfall seat
- Contoured black plastic arms
- · Sturdy black, round steel tube frame
- Stain-resistant fabrics
- Anti-microbial/ anti-bacterial vinyls (VAM)
- · Stacks 4 high (not 408-C)
- 6 patterns and 18 colors from the Elements Program

Danbelle Reception Chair Models: 414, 414-VAM

VAM = Anti-microbial/ anti-bacterial vinyl

One of the most customizable chairs in this category, the Danbelle Reception Chair is offered in 3 frame finishes including black, silver and chrome and 4 standard fabric and vinyl colors. Add to it the advantage of being included in the Elements Program and you have a chair that can change with your design plan.

- Sturdy steel tube frame
- Comfortable waterfall seat design
- Anti-microbial/ anti-bacterial vinyls (VAM)









Specifications for models 404, 408, 410, 411 & 414 can be found on page: 124.

Europa Series Stack Chair — Models: 410, 411 ▶

- · Stacks 4-6 high
- Black hard shell
- Unique 3 corner silver legs
- Glides and casters included
- Optional back cushion in 4 stripe colors

Stripe







Blue

Stripe




Stripe



Stripe

410 411



Flexure Folding Chair Model: 303


- · Greenguard® Certified
- 300 lbs. weight capacity
- Folds for easy storage
- 8-gauge steel frame
- Polypropylene seat and back
- Built-in carry handle and ganging brackets
- Lightweight for easy mobility
- Optional 303-DOLLY holds up to 80 Chairs











Comfort Class Series Models: 300-SV (Armless) 300-SV-VAM (Armless/VinyU) 300-XL (Arm) 300-XL-VAM (Arm/Vinyl)


SV = Standard Version XL = Extra Large Version VAM = Anti-microbial/anti-bacterial vinyl

- 16-gauge, square tube steel frame
- Silver-vein finish on frame and dolly
- 300-SV's stack 12 high
- 300-XL's stack 10 high
- Optional 300-Dolly holds 10 model 300-SV's or 8 model 300-XL's
- 3" thick high-density foam seat cushion
- 1-1/4" thick back cushion
- 3/8" thick plywood supports back
- 1/2" thick plywood supports seat
- Built-in ganging brackets on armless models
- 300-SV's come fully assembled
- 300-XL's need arm cushion assembly
- Stain-resistant fabric
- Anti-microbial/anti-bacterial vinyls (VAM)
- Meets or exceeds ANSI/BIFMA safety standards
- 300-SV's have a 300 lbs. weight capacity
- 300-XL's have a 500 lbs. weight capacity



This strong and sturdy stack chair is also part of our Big & Tall Series. Feel confident that the Comfort Class Series will suit your needs.

Covered in 5 fabric and 3 vinyl colors.


















Get a designer look at an affordable price with the 4 sizes of the Rico Stack Chair Series. The right product for group seating, classrooms, training rooms, conference rooms, waiting rooms and breakrooms.

- Stacks up to 15 high
- No assembly required
- Built-in ganging brackets (excludes model 306)
- Greenguard® Certified for Children & Schools
- Polypropylene seats & backs in 6 colors
- Silver powder-coat painted steel frame
- Leg protector stacking guards on each leg
- Each model has a 300 lb. weight capacity







## Rico has 4 accessories:

- 305-DOLLY that holds the 305, 305-16 & 306
- · 305-14-DOLLY that holds the 305-12 & 305-14
- 305-CASTER that fit each model
- 306-GB Ganging Bracket for model 306







Specifications for the Rico Series models can be found on page: 126.



Models: 310-FA 310-F 310-P 310-PA 310-VAM 310-VAM-A

F = Fabric FA = Fabric/Arms P = Plastic PA = Plastic/Arms A = ArmsVAM-A = Vinyl/Arms

- Armless models stack 6 - 20 high depending on the covering
- · Chrome-plated 16gauge steel frame
- Built-in ganging brackets
- Optional black tablet model 310-TABLET
- 250 lbs. weight capacity





▲ Models from left to right: 310-VAM-A, 310-P, 310-FA with 310-TABLET

The diversity of this chair is in it's ability to be personalized. The 4 stain-resistant fabrics, 4 plastic and 5 vinyl color choices make it easy. Meets or exceeds ANSI/BIFMA safety standards.







Specifications

for the 310 Series

models can be

found on page:

127 & 142.

















- Durable plastic shell seat & back
- Stain-resistant seat & back cushion
- Chrome-plated 16-gauge, 3/8" thick solid wire frame
- · Anti-microbial/anti-bacterial vinyl (VAM)
- Built-in ganging brackets
- Plastic model is Greenguard® Certified for Children & Schools
- Stack 15 fabric or 20 plastic chairs on optional 320-DOLLY
- 300 lbs. weight capacity

▲ Models from left to right: 320-P, 320-VAM, 320-F







Specifications

Martisa Series Plastic Stack Chair Model: 202

- 16-gauge steel tube frame available in black or silver
- Stacks 6 12 high or 16 - 20 on optional 202-DOLLY
- No assembly necessary
- Meets or exceeds ANSI/BIFMA safety standards
- 250 lbs. weight capacity

for this model can be found on page: 126.





UtiliStool Models: 902 902-DK 902-VAM 902-VAM-DK

DK = Drafting Kit VAM = Anti-microbial/anti-bacterial vinyl

This 'crossover' stool brings style and functionality to your space. It is included in the Elements Textile In-Stock Upgrade Program, which means you have even more choices with color, texture and patterns to express yourself.

- Gas lift seat height adjustment
- 3" thick padded seat
- Anti-microbial/anti-bacterial vinyls (VAM)
- Stain-resistant fabrics
- Meets or exceeds ANSI/BIFMA safety standards
- 250 lbs. weight capacity





Valor Fabrics


















Elements Ybor Vinyls

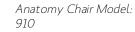




elements by ofm inc.







The Anatomy Chair is medical-grade quality and is available exclusively in Standard and Elements vinyls. Designed for short term use.

- Anti-microbial/anti-bacterial vinyls (VAM)
- 360° seat height adjustment ring allows you to raise and lower the height at any angle
- Chrome-accented frame
- Can be sat on in multiple positions
- 250 lbs. weight capacity













Elements Capreni Vinyls





66

Specifications for the UtiliStool Series can be found on page: 128.



Comfort Series Models: 105 105-AA 105-DK 105-AA-DK

AA = Arms DK = Drafting Kit

The Comfort Series is built for just that. With styling unique to the 105's, it provides support where needed in the seat and back.

- High-density foam seat and back
- Stain-resistant fabric rated to exceed 150,000 double-rubs
- Fully upholstered back
- Extra-wide seat
- Back depth and height adjustments
- Adjustable height arms (AA 's)
- Drafting Kit included (DK's)
- Meets or exceeds ANSI/BIFMA safety standards
- 250 lbs. weight capacity
- Specifications for these models can be found on page: 129.

Posture Series Models: 118-2, 118-2-AA 118-2-DK, 118-2-AA-DK

AA = Arms DK = Drafting Kit

- Built-in lumbar support
- Stain-resistant fabric rated at 150,000 double-rubs
- Fully upholstered
- Adjustable back height & pitch
- Gas lift seat height adjustment
- Adjustable height arms (AA's)
- Drafting Kit included (DK's)
- 250 lbs. weight capacity

Specifications for these models can be found on page: 129.



▲ Models from left to right: 118-2-DK, 118-2-AA-DK, 118-2, 118-2-AA

Straton Series Models: 119-VAM, 119-VAM-AA 119-VAM-DK, 119-VAM-AA-DK

AA = Arms DK = Drafting Kit VAM = Anti-microbial/ anti-bacterial vinyl

- Built-in lumbar support
- Back support adjustment (tilts)
- Back height adjustment
- Molded poly back shell
- 3" thick vinyl padded seat
- Gas lift seat height adjustment
- VAM = Anti-microbial/ anti-bacterial vinyl (VAM)
- Adjustable height arms (AA's)
- Drafting kit included (DK's)
- 250 lbs. weight capacity

Specifications for these models can be found on page: 129.



▲ Models from left to right: 119-VAM-AA-DK, 119-VAM-DK, 119-VAM-AA, 119-VAM



Mesh Comfort Series Models: 130 130-AA3 130-DK 130-AA3-DK

AA3 = Arms DK = Drafting Kit

The Mesh Comfort Series is one of our best-selling models. The flexible mesh back and plush "ComfySeat™" make this chair right for every location in the office.

- 3" thick upholstered ComfySeat™
- Gas lift seat height ad justment
- Seat pitch ad justment
- Back height adjustment
- Back pitch ad justment
- Built-in lumbar support
- Breathable mesh back and stainresistant fabric
- Arms included (AA3's)
- Drafting Kit included (DK's)
- Meets or exceeds ANSI/BIFMA standards
- · 250 lbs. weight capacity

Specifications for these models can be found on page: 130.







Specifications for these models can be found on page: 129.

Computer Task Chair Models: 122-DK



- · One-touch seat depth adjustment
- 7-position adjustable height arms
- Gas lift seat height adjustment
- · Back height adjustment • Built-in lumbar support
- Adjustable seat pitch
- Stain-resistant fabric
- Fabric rated at 150,000 double-rubs
- Drafting kit included (DK)
- · Meets or exceeds ANSI/BIFMA safety standards
- 250 lbs. weight capacity





Specifications for these models can be found on page: 130.




Ergonomic Task Chair Models: 125-DK

DK = Drafting Kit

- Included in the Elements Textile In-Stock Upgrade Program
- Back height adjustment
- Adjustable height arms
- Tilt/lock seat mechanism and tilt forward lever
- Back & seat tilt, individually or in unison
- Gas lift seat height adjustment
- Built-in lumbar support
- · Stain-resistant fabric rated at 150,000 double-rubs
- 250 lbs. weight capacity

Models from left to right: 130-AA3-DK, 130-DK, 130, 130-AA3

72



**24-Hour** Task Chair Models: 241 241-AA 241-DK 241-AA-DK 241-VAM 241-VAM-AA 241-VAM-DK 241-VAM-AA-DK

AA = Arms DK = Drafting Kit VAM = Anti-microbial/ anti-bacterial vinyl

This **24-Hour** Task Chair is the chair for the multi-shift office. Complete with 4 fabric and 5 vinyl choices and bonused with the Elements In-Stock Textile Upgrade Program to include 7 additional color and pattern options.

- · 8 adjustable ergonomic features:
- -Seat height
- -Back height
- -Back angle
- -Tilt tension -Tilt lock
- -Seat angle -Arm height
- -Synchro mech • Drafting kit

included (DK's)

- · Available in stain-resistant fabrics and anti-microbial/ anti-bacterial vinyls
- Meets or exceeds ANSI/BIFMA safety standards
- 250 lbs. weight capacity

Lite-Use Task Chair Models: 150, 150-AA 150-DK, 150-AA-DK

AA = Arms DK = Drafting Kit

- Designed for part-time use-up to 4 hours
- Plastic shell back & underseat
- Stain-resistant fabric
- Gas lift seat height ad justment
- · Back depth adjustment
- · Adjustable height arms included (AA's)
- Drafting Kit included (DK's)
- Meets or exceeds ANSI/BIFMA safety standards
- 250 lbs. weight capacity

Specifications for these models can be found on page: 130.



▲ Models from left to right: 150-AA-DK, 150-DK, 150, 150-AA

Martisa Series Plastic Task Chair Models: 200, 200-DK

DK = Drafting Kit

- Gas lift seat height adjustment
- Swivel base
- 16-gauge steel tube frame available in black or silver
- Drafting Kit included (DK's)
- Meets or exceeds ANSI/BIFMA safety standards
- 250 lbs. weight capacity

Specifications for these models can be found on page: 130.



▲ Models from left to right: 200-DK, 200

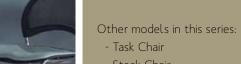


The Stars & Moon Series is our most comprehensive series. Comprised of Beam, Task and Stack Seating, it will satisfy the needs of all your spaces. We have gone all-out when it comes to coverings. Offering 21 standard fabric and vinyl colors and 13 Elements upgrade fabric and vinyl colors as well as a black plastic option. Seats can easily be switched out if the need arises. All are in-stock and ready to ship.

- Triple curve seat design
- Replaceable seat cushions
- Stain-resistant fabric
- Anti-microbial/ anti-bacterial vinyl (VAM)
- Molded polypropylene
- High-pressure laminate table top - 20" x 20"
- Built-in lumbar support
- Meets or exceeds ANSI/BIFMA
- safety standards • 750 lbs. weight capacity—3-Unit
- 1000 lbs. weight capacity—4-Unit







- Stack Chair
- Café Height Chair





Specifications for the Stars & Moon Series can be found on pages: 132-133.

Moon 3-Unit Beam with Table-333T





The Stars & Moon Series Task, Stack and Café Seating gives you many choices of chair styles and a huge selection of fabrics and vinyls across all models. The replaceable seats can be used on any model, and can be changed as your styles change. Mix, match and be creative, there are no limits here.

- Built-in lumbar support
- Triple curve seat design
- Stain-resistant fabric and anti-microbial/ anti-bacterial vinyl (VAM)
- Silver powder-coat paint finish on frame
- Built-in ganging brackets
- Meets or exceeds ANSI/BIFMA safety standards
- · Stack, Task & Café Chair: 250 lbs. weight capacity for each chair

Stack Chair Models:

Stars — 325 Moon - 335

Café Chair Models:

Stars - 328C, 328S, Moon - 338C, 338S

C = Chrome Frame S = Silver Frame

Task Chair Models:

Stars — 326, 326-AA3, 326-DK, 326-AA3-DK Moon - 336, 336-AA3, 336-DK, 336-AA3-DK

AA3 = Arms DK = Drafting Kit

All models available in: Plastic and VAM VAM = Anti-microbial/anti-bacterial vinyl

Elements Fabrics & Vinyls























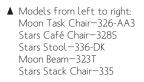




Plastic



Laminate Finishes



All models are shown in Elements fabrics and vinyls.

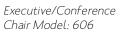
From the office to the library to the breakroom to the lobby, the Stars & Moon Series has a model for each.





€ Specifications for the Stars & Moon Series can be found on pages: 132-133.





Specifications for this model can be found on page: 137.

- Transitional design
- Adjustable height arms
- Swivel, tilt, lock mechanism
- Gas lift seat height adjustment
- Stain-resistant fabric
- Meets or exceeds ANSI/ BIFMA requirements
- 250 lbs. weight capacity



Manager's Task Chair Model: 611

on page: 137.

• Ratchet back

for this model

can be found

- height adjustment
   Swivel, tilt, lock
- adjustmentContoured, molded foam seat and back
- Waterfall seat
- Gas lift seat height adjustment
- Soft pad adjustable height arms
- Stain-resistant 30,000 double-rub Viva fabric
- 250 lbs. weight capacity



Posture Task Chair Model: 640

Specifications for this model can be found on page: 137.

- Black plastic molded seat pan and backrest
- Swivel, tilt, lock mechanism
- Gas lift seat height adjustment
- 7 position adjustable height arms
- High-density seat and back foam
- Stain-resistant fabric
- Optional floor glides available
- Meets or exceeds ANSI/BIFMA safety standards
- 250 lbs. weight capacity

Stature Series Models: 452 High Back 453 Mid-Back 455 Guest Chair

- Built-in lumbar support
- Seat height and tilt adjustment (455 excluded)
- Tilt tension and tilt lock
- Stain-resistant fabric
- 4" thick seat cushion
- Padded arms
- Standard casters included
- Optional glides (GLIDES) and hard floor casters (HF-CASTER) available separately
- Meets or exceeds ANSI/BIFMA safety standards
- 250 lbs. weight capacity

Specifications for these models can be found on page: 134.



▲ Models from left to right: Guest Chair—455, High Back Chair—452, Mid-Back Chair—453

Value Series Models: 660 Low Back 670 High Back

- Swivel, tilt, lock mechanism
- Gas lift seat height adjustment
- Tension control
- Fabric-padded oval steel tube arm
- Fully upholstered back
- Stain-resistant fabric rated at 150,000 double-rubs—Icon fabric
- Meets or exceeds ANSI/BIFMA safety standards
- 250 lbs. weight capacity

Specifications for these models can be found on page: 138.



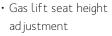
▲ Models from left to right: High Back—670, Low Back—660









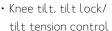


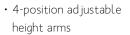
650 Black Finish

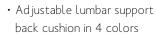
651 Silver Finish

AirFlo Series Task Chair

Models:









- Durable polypropylene back
- Meets or exceeds ANSI/BIFMA safety standards
- 250 lbs. weight capacity





Talisto Series Models:

Mid-Back

Mesh headrest (590's)

590-L High Back Leather

591-L Mid-Back Leather

Mid-Back Guest

595-L Mid-Back Guest Leather

· Breathable mesh back with first-

quality leather or fabric seats

• Gas lift seat height adjustment

• Tilt tension adjusts easily

Adjustable lumbar support

• 250 lbs. weight capacity

▲ Models from left to right:

• Fire-retardant foam

• Soft, padded, adjustable height arms

• Synchronized seat & back adjustment


Optional glides (GLIDES) and hard

floor casters (HF-CASTER) available

590 High Back








for this model can be found on page: 137.







- Cool, black mesh back
- Lock, knee tilt mechanism
- Gas lift seat height ad justment
- · Tilt tension, tilt lock, knee tilt
- Adjustable lumbar support
- Adjustable height arms
- Molded fire-retardant seat foam
- · Stain-resistant fabric
- 250 lbs. weight capacity





Specifications for these models can be found on page: 136.



- Padded headrest (580)
- Gas lift seat height adjustment
- Seat tilt, tilt tension, tilt lock
- Ratchet back height adjustment
- · Adjustable height & width arms
- Built-in lumbar support
- Breathable poly mesh back and stain-resistant seat fabric
- · 3" thick ComfySeat™ molded fire-retardant foam seat
- Optional glides (GLIDES) and hard floor casters (HF-CASTER) available
- 250 lbs. weight capacity





Specifications for these models can be found on page: 138.

▲ Models from left to right: 580, 581

Mid-Back-591-L, Guest-595-L, High Back-590-L

Specifications

page: 136.

for these models

can be found on







Models: 654 Task Chair 655 Guest Chair

The Vision Series is our way of thinking ahead. Easily changeable mesh back covers come in 10 different colors. With unique 27" 5-star bases for both task and guest models, this chair will standout in any room.

- Modern, ergonomic design
- Removable and washable mesh back cover
- Additional covers sold separately
- Fully adjustable ratchet back
- Sliding seat position adjustment
- Gas lift seat height adjustment
- 7-position adjustable arms
- Meets or exceeds ANSI/BIFMA standards
- 250 lbs. weight capacity
- Models from left to right: 654, 655, 654, 655





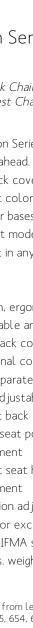









Specifications
for these models can be found on page: 138.





Models from left to right: 700-AA6, 711, 247, 800-L

Big & Tall Task Chair Models: 247 247-VAM

VAM = Anti-microbial/ anti-bacterial vinyl

This **Big & Tall** task chair was designed and built for 24-hour/multi-shift use. It has the most ergonomic adjustments of any of our task chairs.

It's included in the Elements Textile In-Stock Program.

· 400 lbs. weight capacity

 Optional glides and hard floor casters available



Specifications for these models can be found on page: 131.



16 Ergonomic Adjustments:

- Seat height
- Seat tilt
- Seat angle
- Seat depth
- Back height
- Back angle - Back depth
- Tilt tension
- Tilt lock
- Knee tilt
- Arm height
- Arm width
- Arm swivel
- Arm slide
- Lumbar support
- Synchro mechanism

Forte Fabric Colors













Elements





















Models: 700 Armless 700-AA6 Arms

AA6 = Arms

## · 400 lbs. weight capacity

- Gas lift seat height adjustment
- Back pitch adjustment
- Back height adjustment
- High-density 5-1/2" thick seat foam
- · 3/4" plywood seat frame
- Fully upholstered back
- Stain-resistant fabric
- 7-position arm height adjustment
- 27" 5-star claw style base
- · 2" carpet casters included · Hardwood caster optional
- Meets or exceeds ANSI/BIFMA
- safety standards

Specifications for these models can be found on page: 139.





Models: 710 High Back 711 Mid-Back

## · 400 lbs. weight capacity

- Executive/conference Big & Tall Chair
- Black steel padded arms
- Gas lift seat height adjustment
- · Seat tilt adjustment
- Swivel lock/tilt tension control mechanism
- Built-in lumbar support
- 6" thick seat cushion
- 27" 5-star base
- Meets or exceeds ANSI/BIFMA standards

Specifications for these models can be found on page: 139.



Model:

800-L

## • 400 lbs. weight capacity

- First-quality black leather
- High-density 5-1/2" thick seat foam
- 3/4" plywood seat frame
- Durable painted steel leather-padded arms
- Tilt lock/swivel mechanism
- Gas lift seat height adjustment
- · 3" carpet casters included
- · Hard floor casters optional
- 27" 5-star, black steel, 'spider' base
- · Meets or exceeds ANSI/BIFMA safety standards

Specifications for this model can be found on page: 139.



86

Models Shown: 505-L, 510-L, 517-LX, 522-LX, 521-LX, 590-L, 680, E1003 (White Chair)

# Executive Chairs | Models: 507-LX, 508-LX, 509-LX, Sharp Series: 510-L, 511-L, 515-L

SEATHER & SEATHERETTE

Models: 507-LX High Back 508-LX Mid-Back 509-LX Guest Chair

- Soft, supple black leatherette, carefully stitched and tufted for plush comfort
- Leatherette is synthetic leather that contains no animal products
- Tilt/lock control for smooth tilting action
- Tilt tension control
- Gas lift seat height adjustment
- 250 lbs. weight capacity

Specifications for these models can be found on page: 134.



▲ Models from left to right: Guest Chair—509-LX, High Back—507-LX, Mid-Back—508-LX

Sharp Series Models: 510-L High Back 511-L Mid-Back 515-L Guest Chair

The Sharp Series Executive first-quality black leather chairs coordinate with today's traditional and contemporary office decors.

- Leather padded arms
- 4" thick seat
- Pillow headrest
- Gas lift seat height adjustment
- Knee-tilt control
- Tilt lock and tension control
- 27" 5-star polished aluminum base
- 250 lbs. weight capacity



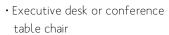
▲ Models from left to right: Guest Chair—515-L, High Back—510-L, Mid-Back—511-L

A Specifications for these models can be found on page: 134.









• First-quality black leather

Model:

520-L

- Sturdy polypropylene arms
- Waterfall seat design
- Lock tilt/swivel seat mechanism
- Gas lift seat height adjustment
- Meets or exceeds ANSI/BIFMA safety standards
- 250 lbs. weight capacity



▲ Model shown: 550-L MobileArm Series Models: 550 Fabric

- Executive desk or conference table chair
- First-quality black leather
- Stain-resistant fabric
- "MobileArm" feature allows arms to be raised for easy access
- Lock swivel tilt mechanism
- Gas lift seat height adjustment
- 27" 5-star base

550-L Leather

- Meets or exceeds ANSI/BIFMA safety standards
- 250 lbs. weight capacity





Model: 500-L

- First-quality black leather
- · Locking tilt mechanism
- Tilt tension control
- Gas lift seat height adjustment
- Durable loop polyurethane arms
- Meets or exceeds ANSI/BIFMA safety standards
- 27" 5-star base
- 250 lbs. weight capacity













Navy







Model: 505-L

- First-quality black and navy leather
- Triple-stitched upholstery
- Tilt lock/tilt tension control, swivel mechanism
- Gas lift seat height adjustment
- Polyurethane loop arms
- Meets or exceeds ANSI/BIFMA safety standards
- 25" 5-star base
- 250 lbs. weight capacity

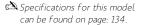
Specifications for this model

can be found on page: 134.



Specifications for this model can be found on page: 135.





The Barrister Recliner is perfect for the executive that needs to relax from time

• 2" thick padded headrest

Barrister Recliner

to time during the day.

Model: 680

• Sturdy, 1-1/4", round black steel frame • Gas lift seat height adjustment

Meets or exceeds ANSI/BIFMA

safety standards

• 250 lbs. weight capacity



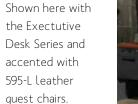














Specifications for this model can be found on page: 139.

Apex Series Models: 560-L High Back 561-L Mid-Back 565-L Guest

This 'top of the line' Apex Series Executive/Conference Chairs incorporate first-quality leather with wood-accented arms and a 5-star base. The two wood finishes, Mahogany and Cherry, make it easy to match wood finishes of executive furniture.

- Comfortable pillow headrest
- · Cherry or Mahogany woodaccented arms and base
- Knee-tilt control for smooth tilting comfort
- Tilt lock and tension control
- 4" thick seat for day-long comfort
- 250 lbs. weight capacity







Specifications for these models can be found on page: 136.







Stimulus Series Models:
516-LX High Back
517-LX Mid-Back
518-LX Guest
521-LX Armless Task
521-LX-AA Armed Task
522-LX High Back Task

The OFM Stimulus Series is our way of giving back to our customers. There are 6 models to choose from (5 shown here) and each is priced right. They are covered in smooth, supple, synthetic leather that is carefully stitched and tufted for a plush look and comfortable fit.

Of the 4 models with arms, 3 of them are padded and covered with the same leatherette as the chair. Model 521-LX-AA (bottom right) comes with standard height adjustable arms.

Specifications for these models can be found on page: 135.







The Stimulus
Series chairs
are the perfect
desk, guest
or conference
room chair.

Chrome accents appeal to the modern office, while the black finish can fit into any style space. Behind the reception or office desk, around the conference room table or in front of the bosses desk, this Stimulus package keeps giving year after year.











▲ Mod

Model 516-LX shown here around our Racetrack Conference Table model T4896RT





Diagram shows how 5 standard shelf units need 22' of space with aisles in between each unit.

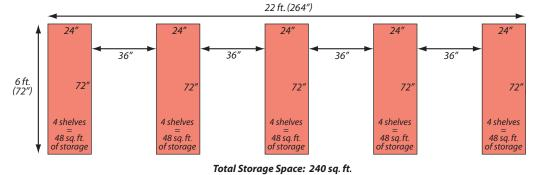
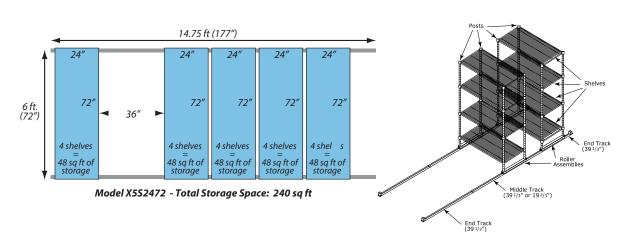


Diagram shows how 5 X<sup>5</sup> shelf units now take up only 14.75' of space, with just one aisle space needed.

94



The Greenguard® Certified X<sup>5</sup> Multi-Row Sliding Storage System has an 800 lbs. per shelf weight capacity.

The X<sup>5</sup> Sliding Storage System on tracks increase usable space 40% to 70% by converting aisles space.



inefficient use of the space when using stationary racks.



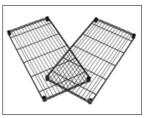








Metal Flat Hooks



Multi-rows of X<sup>5</sup> Heavy Duty shelving were installed side by side, leaving one aisle and gaining

over 100% more storage area.

X<sup>5</sup> Lite Shelves (Black or Silver)

Clear Shelf Liners



Handles



Gain Capacity and Accessibility—Get Organized and Increase Productivity.

 $X^5$  is easy to specify: First, you'll need to determine and measure the space

worksheet will help you determine the right setup for your needs.

you would like to use for the  $X^5$  storage system. Next, simply go to our website, ofminc.com/x5.asp, and click on the link for the Track Length Worksheet. This

The Track Length Worksheet lists all the parts needed for your specific room

After

dimensions and allows you to choose between all of our shelving options.

Anti-Slide Plates



Ganging Brackets

Wire Shelving Accessories

Most Accessories are Chrome-Plated



X<sup>5</sup> Heavy-Duty Shelves

Shelf Dividers

Metal S-Hooks



Before

Plastic Label Holders



Casters



Caster Bumpers



Increase your storage space by 40-70%!

The X<sup>5</sup> & X<sup>5</sup> Lite sliding steel shelving systems recover wasted floor space by turning aisles into more storage area. Shelving units slide effortlessly on our exclusive, patented track system.

This storage system is easily customizable to any space, and with our wide range of X<sup>5</sup> & X<sup>5</sup> Lite products, we are sure you will find everything that you need to solve your storage problems.





The Greenguard® Certified X<sup>5</sup> Lite Multi-Row Sliding Storage System has a 300 lbs. Per Shelf Weight Capacity

X<sup>5</sup> Lite utilizes our Wire Shelving and X<sup>5</sup> Tracking System for space-saving benefits. If you need to save space but have lighter-weight items, X<sup>5</sup> Lite is a great option. Get the benefits of a sliding shelf system at an affordable price.

Black- or silver-painted shelves and posts support up to 300 lbs. per shelf, evenly distributed. Available in 36" and 48" widths. Common configurations include the metal track system and 3, 4, 5, or 6 complete shelf units.



A "step-on/flip-up" safety brake comes with each roller assembly, allowing users to lock units into place while loading and retrieving.

No tools are required to assemble X<sup>5</sup> & X<sup>5</sup> Lite. The tracks are not bolted down, and are completely modular. Just lay on a smooth hard surface and you are ready to go. This makes X<sup>5</sup> easy to customize, reposition and expand. This design allows for retrieval of contents from both sides.











Office Supplies Maximize the use of any small storage area and keep day-to-day supplies organized and handy.

Home Use Do you dream of organizing the basement or having more room in the garage? No need to build an addition—just order X<sup>5</sup> Litel

School Sports Equipment Make the most of the space you have. Access units from all 4 sides of the shelf to distribute equipment faster and spend more time at the game.

X<sup>5</sup> Lite Accessories:

- Hanging side basket
- Under shelf hanging basket
- Under shelf roll hanger
- Shelf liners
- Plastic label holder

Any of the X<sup>5</sup> chrome platted accessories can be used with X<sup>5</sup> Lite.



Units come with 4 shelves, 4 posts, leveling glides and shelf-mounting clips. All stand 72" tall and can be ordered in your choice of heavy-duty 36", 48" 60" or 72" widths and 18" or 24" deep shelves that are adjustable in 1" increments.

Specifications for Wire Shelves can be found on page: 143.









OFM's wire shelving units are

by adding casters to them.

Greenguard® Certified for Children

and Schools and can be used as

freestanding units or made mobile

Durable and adjustable, these units

are the perfect storage solutions

for the home or industrial kitchen,

medical facility, hotel hospitality,

With a weight capacity of 800 lbs. per shelf evenly distributed (300 lbs. total with casters), there are

limitless applications for them.

office supply room or even the home or business garage.



The OFM Mobile Utility and Media Carts are a great way to store and move supplies, computers, and just about anything else you can think of, to where it needs to be.

They are made from the same steel construction as the X5 heavy duty units. Each cart has a 300 lb. weight capacity to store even your heaviest items.







Like the  $X^5$ , the Mobile Utility and Media Carts are adaptable to any environment. They can also be personalized with any of the same accessories available on the X<sup>5</sup> Sliding Storage System units. They come with sturdy 5" locking casters and chromeplated steel shelves and frame. The shelves are adjustable in 1" increments.

The Mobile Utility and Media Carts are all 'no tools required' assembly.

Specifications for Mobile Carts can be found on page: 143.







In this section, you will see each model and the corresponding fabrics and/or finishes related to them. At the bottom of the page you will find the fabrics and finishes for each product on the page. Only the colors for the products shown will appear. All products are in stock and available for immediate shipping.

Desks & Tables	Pages 101—107
Reception Stations	Pages 108—109
Modular Furniture	Pages 110—113
Desk & Table Accessories	Pages 114—115
RiZe	Pages 116—119
NET	Page 120
Group Seating	Pages 121—122
Reception Seating	Pages 122—124
Stack Seating	Pages 125—127
Task Seating	Pages 128—131
Stars & Moon	Pages 132—133
Executive Seating	Pages 134—139
Seating Accessories	Page 140—142
Wire Shelves	Page 143
Utility Carts	Page 143
Elements	Pages 144—145



# Product Specifications | Desks & Tables







MODEL
Overall Size

**55116** Venice Series Storage Cabinet 57" H x 53" W x 18" D

**55145** Venice Series Executive Desk 29.50" H x 72" W x 36" D

titve Desk **55165** Venice Series Executive Desk Return

27.75" H x 47.25" W x 21.50" D

In-Stock Finishes Special Order Finishes Base

Cherry, Walnut Graphite, Maple Leveling glides





MODEL Overall Size

**55125** Milano Series Bookcase - 3 Shelf 49.25" H x 33.25" W x 13.50" D

**55501** Milano Series Executive Desk 29.50" H x 72.25" W x 36.25" D



**55502** Milano Series Executive Desk Return 27.50" H x 47.25" W x 21.75" D



Overall Size









**55505** Milano Series 3-Drawer File Cabinet with Lock 39.50" H x 20.25" W x 23.25" D

Cherry, Maple Graphite, Walnut Leveling glides



Finishes below are for product on this page.

## Venice Series FINISHES





## Milano Series FINISHES

Milario Gorioo i il liorizzo		
006	5.83 771	
Cherry	Maple	

Special Order Finishes



# Product Specifications | Mesa Series Desks & Tables



66120 Training Table/Desk with Drawers

29.75" H x 47.25" W x 27.75" D

MODEL Overall Size

MODEL

MODEL

Overall Size

Overall Size



66140 Training Table/Desk with Drawers



66150 Training Table/Desk with Drawers 29.75" H x 59" W x 27.75" D

29.75" H x 55.25" W x 27.75" D

29" H x 42.25" W x 26.75" D

29" H x 67" W x 29.75" D

29" H x 42" W x 25.25" D



66242 Sales Desk



66248 Media Terminal/Workstation

29" H x 47.25" W x 47.25" D



66180 Half Round Table

29" H x 47.25" W x 23.75" D

66266 Double Pedestal Credenza 29" H x 67" W x 26.75" D



66348 Single Pedestal Teacher's Desk 29" H x 47.25" W x 29.50" D

66360 Double Pedestal Teacher's Desk 29" H x 59.25" W x 27.75" D



66366 Single Pedestal Desk

29" H x 67" W x 29.75" D

MODEL Overall Size Return Size

66366L L-Shaped Desk - Left Return

66366R L-Shaped Desk - Right Return 29" H x 67" W x 29.75" D 29" H x 42" W x 25.25" D



MODEL Overall Size

66510 Training Table 29" H x 59" W x 20" D



Cherry, Maple, Oak Gray metal



Finishes below are for product on this page.

## Mesa Series FINISHES

viesa series filvishes		
- T. P. T. P.	2000	
Cherry	Maple	Oak

# Product Specifications | Executive Series Desks







Overall Size

77266 Double Pedestal Panel End Credenza 29.25" H x 67" W x 26.50" D

77348 Single Pedestal Panel End Desk 29.25" H x 47.25" W x 29.50" D

77360 Double Pedestal Panel End Desk 29.25" H x 57.25" W x 29.50" D







Overall Size Return Size

77366 Single Pedestal Panel End Desk 29.25" H x 67" W x 29.50" D

77366L L-Shaped Panel End Desk - Left Return 29.25" H x 67" W x 29.50" D

29.25" H x 42" W x 25.50" D

77366R L-Shaped Panel End Desk - Right Return 29.25" H x 67" W x 29.50" D 29.25" H x 42" W x 25.50" D



MODEL

77372 Double Pedestal Panel End Executive Desk

Overall Size

29.25" H x 72" W x 36.25" D

Top Finishes Base Finish

Cherry, Gray Nebula Gray metal



Finishes below are for product on this page.

## **Executive Series FINISHES**



Gray Nebula

MODEL Overall Size

55118 Modular Conference Table 29.25" H x 93.50" W x 47.25" D

Finishes

Cherry/Silver, Graphite/Black, Maple/Silver



55129 Round Meeting Table

29.75" H x 43.50" W x 43.50" D (round)

Cherry, Graphite, Maple





MODEL T3672MB Mesh Base Conference Table

29.50" H x 72" W x 36" D

Base Finishes

Overall Size

English Oak, Gray Nebula, Mahogany Silver metal with black mesh accent



T4896MB Mesh Base Conference Table

29.50" H x 96" W x 48" D





MODEL T3672RT Racetrack Conference Table

Gray, Mahogany, Medium Oak

Overall Size 29" H x 72" W x 36" D



**T4896RT** Racetrack Conference Table

29" H x 96" W x 48" D





MODEL LIB3672 Library Table

Overall Size

29" H x 72" W x 36" D

Top Finishes English Oak, Gray Nebula, Mahogany Base Finish Black metal

Finishes





29" H x 96" W x 48" D



Finishes below are for product on this page.

## Modular & Round Table FINISHES

000		5.83.80
Cherry	Graphite	Maple

# Library & Mesh Base Table FINISHES

		MANIET !
English Oak	Gray Nebula	Mahogany

## Bacetrack Table FINISHES

nacetrack rable riviones		
	WALLET !	
Gray	Mahogany	Medium Oak

# Product Specifications | Tables





UT3048 Utility Table



MODEL Overall Size

UT2448 Utility Table 30" H x 48" W x 24" D

UT2460 Utility Table 30" H x 60" W x 24" D



UT3060 Utility Table 30" H x 60" W x 30" D

**Top Finishes** Base Finish

Cherry, Maple, Oak Gray metal





GT4794 Glass Conference Table

29" H x 94.50" W x 47.25" D

MODEL Overall Size

Glass Thickness

GT3977 Glass Conference Table 29" H x 77" W x 39" D

Top Clear Tempered Glass Base Finish Chrome



16" H x 40" W x 20" D



16" H x 41" W x 34.25" D

ET3030 Corner Table with 5 Legs

MODEL Overall Size

Top Finishes

Leg Finish

ET2020 End Table with 4 Legs 16" H x 20" W x 20" D

Cherry, Gray, Mahogany, Oak

Silver or Black







MODEL Overall Size Top Finishes

Leg Finish

TABLE2020 End Table with Sled Base 16" H x 20" W x 20" D

Cherry, Gray, Mahogany, Oak

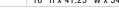
Black metal

TABLE2040 Magazine Table with Sled Base 16" H x 40" W x 20" D

ET2040 Magazine Table with 4 Legs



16" H x 41.25" W x 34.75" D





Finishes below are for product on this page.

## **Utility Table Series FINISHES**



## **Reception Table Series FINISHES**





MODEL Overall Size 2010 Profile Wedge Table

15" H x 17" W x 24" D

2012 Profile Cocktail Table

20" H x 17" W x 40" D



MODEL Overall Size

Base Finish

MODEL

Top/Panel Leg Finishes

2014 Profile End Table

20" H x 17" W x 20" D 20" H x 17" W x 26" D

Asian Night/Black, Painted Screen/Gray, Windswept Bronze/Brown





Overall Size 29.50" H x 35.75" W x 35.75" D

Polished aluminum

Cherry, Gray Nebula, Mahogany, Oak Top Finishes



29.50" H x 42" W x 42" D

FT42RD Folding Top Multi-Purpose Table (42" round) FT42SQ Folding Top Multi-Purpose Table (42" square)







Overall Size 29.50" H x 36" W x 36" D

Top Finishes Cherry, Gray Nebula, Mahogany, Oak **Base Finishes** Silver metal with black mesh accent



MT42RD Metal Mesh Base Multi-Purpose Table (42" round) MT42SQ Metal Mesh Base Multi-Purpose Table (42" square)

29.50" H x 42" W x 42" D




Finishes below are for product on this page.

#### **Profile Table Series FINISHES**





## **Base FINISHES**



# Product Specifications | Multi-Purpose & Café Height Tables



LT36RD Multi-Purpose Table (36" round)

LT36SQ Multi-Purpose Table (36" square)







LT42RD Multi-Purpose Table (42" round) LT42SQ Multi-Purpose Table (42" square)

29.50" H x 42.25" W x 42.25" D

Cherry, Gray Nebula, Mahogany, Oak Top Finishes Base Finish

29.50" H x 36" W x 36" D

MODEL

Overall Size

Chrome



MODEL CBLT24RD Black Base Café Table (24" round) CBLT24SQ Black Base Café Table (24" square)

41" H x 23.75" W x 23.75" D Overall Size

Cherry, Gray Nebula, Mahogany, Oak Top Finishes Black metal

Base Finish



CBLT30SQ Black Base Café Table (30" square)

CCLT30RD Chrome Base Café Table (30" round)

CCLT30SQ Chrome Base Café Table (30" square)

41" H x 30" W x 30" D





CCLT24RD Chrome Base Café Table (24" round) CCLT24SQ Chrome Base Café Table (24" square)

Overall Size 41" H x 23.75" W x 23.75" D

Cherry, Gray Nebula, Mahogany, Oak Top Finishes

Base Finish

Chrome



41" H x 30" W x 30" D

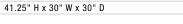
CFT24RD Folding Top Café Table (24" round) MODEL CFT24SQ Folding Top Café Table (24" square)

41.25" H x 23.75" W x 23.75" D Overall Size

Top Finishes Base Finish

Cherry, Gray Nebula, Mahogany, Oak Silver metal







Finishes below are for product on this page.

## Multi-Purpose & Café Table Series FINISHES

Walta-Furpose & C	die Table delles	MONEO	III.
Cherry	Gray Nebula	Mahogany	Oak

**Base FINISHES** 



106





Footprint
Top Counter Size
Interior Desktop

MODEL

<b>55290</b> Marque Single-Unit Reception Station	<b>55292</b> Marque Double-Unit Reception Station	<b>55293</b> Marque Triple-Unit Reception Station
69.50" W x 45.50" H x 33.50" D	118.75" W x 45.50" H x 48.50" D	142" W x 45.50" H x 71" D
13" D	13" D	13" D
19.75" D	19.75" D	19.75" D

## MODEL Footprint Top Counter Size Interior Desktop

55294 Marque 4-Unit Reception Station	55296 Marque 5-Unit Reception Station
142" W x 45.50" H x 90" D	142" W x 45.50" H x 128" D
13" D	13" D
19.75" D	19.75" D

#### Laminate Finishes Frame Finishes

Cherry, Maple, Walnut Silver, Special Order-Black







MODEL Footprint Top Counter Size

Interior Desktop

55310 Marque Piexi Single-Unit Reception Station	55312 Marque Piexi Double-Unit Reception Station	55313 Marque Plexi Triple-Unit Reception Station
69.50" W x 45.50" H x 33.50" D	118.75" W x 45.50" H x 48.50" D	142" W x 45.50" H x 71" D
13"D	13"D	13" D
19.75" D	19.75" D	19.75" D

## MODEL Footprint

Plexi

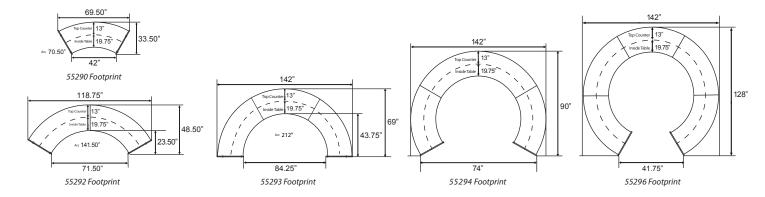
<b>55314</b> Marque Plexi 4-Unit Reception Station	<b>55316</b> Marque Plexi 5-Unit Reception Station
142" W x 45.50" H x 90" D	142" W x 45.50" H x 128" D
13" D	13" D
19.75" D	19 75" D

Interior Desktop Laminate Finishes Frame Finishes

Top Counter Size

Cherry, Maple, Walnut Silver metal, Special Order—Black metal Translucent Polycarbonate





Finishes below are for product on this page.

# Margua Pagentian Station FINISHES & BOLVCADROMATE

Marque Reception	Station FINISHE	S & POLYCARBON	NATE
Cherry	Maple	Walnut	Translucent Polycarbonate

Frame FINISHES

Standard	Special Orde
Silver Metal	Black Metal

# Product Specifications | RiZe Reception Stations





PG297 RiZe L-Shaped Reception Station — 60" W

PG296 RiZe L-Shaped Reception Station — 48" W

	·	·
Overall Size	41" H x 48" W x 37" D	41" H x 60" W x 48" D
Counter	14" D x 3/4" thick	14" D x 3/4" thick
Desk	29.50" H x 48" W x 24" D (Model 55103)	29.50" H x 60" W x 24" D (Model 55218)

In-Stock Vinyl Colors Beige, Gray

Burgundy, Dark Blue, Grape Special Order Fabric Colors

In-Stock Frame Finish Gray metal Special Order Frame Finish In-Stock Counter Finishes Cherry, Maple Special Order Counter Finishes Graphite, Walnut In-Stock Desk Finishes Cherry, Maple Special Order Desk Finishes Graphite, Walnut





Burgundy, Dark Blue, Grape

Beige, Gray



PG297-2 RiZe U-Shaped Reception Station — 120" W

MODEL PG296-2 RiZe U-Shaped Reception Station — 96" W

Overall Size 41" H x 96" W x 37" D 41" H x 120" W x 48" D Counter 14" D x 3/4" thick 14" D x 3/4" thick Desk 29" H x 48" W x 24" D (Model 55103) 29.50" H x 60" W x 24" D (Model 55218)

In-Stock Vinyl Colors Special Order Fabric Colors In-Stock Frame Finish Special Order Frame Finish

Gray metal In-Stock Counter Finishes Cherry, Maple Graphite, Walnut Special Order Counter Finishes In-Stock Desk Finishes Cherry, Maple Special Order Desk Finishes Graphite, Walnut



Finishes below are for product on this page.

## RiZe VINYL. POLYCARBONATE & FABRIC

Beige Vinyl	Gray Vinyl	Translucent Polycarbonate






## RiZe Counter & Desk FINISHES

Tilze Oddittel & Desk i intolled		
000	17497	
Cherry	Maple	



Frame FINISHES Standard Special Order



# Product Specifications | Modular Furniture



MODEL 55103 Modular Table (24" x 48")



55139 Modular Table (24" x 36")



29.50" H x 48" W x 24" D	29.50" H x 35.50" W x 23.75" [
30.75" H	





29.50" H x 55.25" W x 20" D Overall Size with Casters

Cherry Top/Silver Frame, Graphite Top/Black Frame, Maple Top/Silver Frame In-Stock Finishes

**55141** Modular Training/Utility Table (20" x 55")



55218 Modular Desk/Worktable (24" x 60") MODEL



55219 Modular Desk/Worktable (24" x 72")

55142 Modular Training/Utility Table (24" x 55")

29.50" H x 55.25" W x 23.75" D

Overall Size with Casters

29.50" H x 60" W x 24" D 30.75" H





55220 Modular Desk/Worktable (30" x 48")



29.50" H x 60" W x 30" D

55221 Modular Desk/Worktable (30" x 60")

29.50" H x 72" W x 30" D

55222 Modular Desk/Worktable (30" x 72")

29.50" H x 48" W x 30" D Overall Size with Casters

Special Order Finishes

MODEL

In-Stock Finishes

Cherry Top/Silver Frame, Maple Top/Silver Frame Graphite Top/Black Frame, Walnut Top/Silver Frame



Finishes below are for product on this page.

#### Modular Furniture FINISHES

Modulai i diffitule	THUSTILS				
-	- E - July - W 150 1				
777 M.	11 10 2 2 15 1				
Sales and the sales and the sales are the sa					
The same of					
Cherry	Maple	Graphite	Silver Frame	Black Frame	
Officially.	Mapio	Grapinto	JIIVOI I I AIII C	DIAUN HAITIE	

Special Order Finishes

Models: 55218, 55219, 55220, 55221, 55222



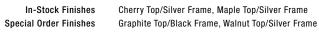
# Product Specifications | Modular Furniture



MODEL

**55244** 5-Sided Corner Table (29.50" side)

29.50" H x 40.50" W x 40.50" D (side 29.50") Overall Size





55177 L-Shaped Workstation (24" D Top)

Overall Size 29.50" H x 73.25" W x 73.25" L x 23.50" D





MODEL 55223 L-Shaped Workstation (30" D Top)

Overall Size 29.50" H x 58.75" W x 58.75" L x 29.50" D

In-Stock Finishes Cherry Top/Silver Frame, Maple Top/Silver Frame Graphite Top/Black Frame, Walnut Top/Silver Frame Special Order Finishes



MODEL 55144 Peninsula Desk (30" x 60")

29.50" H x 60" W x 29.50" D

Cherry Top/Silver Frame, Maple Top/Silver Frame In-Stock Finishes





**55246** 5-Sided Corner Table (24" side)

29.50" H x 36.50" W x 36.50" D (side 24")



**55196** L-Shaped Workstation (24" D Top)

29.50" H x 58.75" W x 58.75" L x 23.50" D



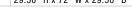
55224 L-Shaped Workstation (30" D Top)

29.50" H x 73.25" W x 73.25" L x 29.50" D



55228 Peninsula Desk (30" x 72")

29.50" H x 72" W x 29.50" D





Finishes below are for product on this page.

## **Modular Furniture FINISHES**

Overall Size



Special Order Finishes

Graphite	Walnut	Black Frame

# Product Specifications | Modular Furniture



MODEL **55102** Modular Study Carrel (24" x 48")

Maple Top/Silver Frame

50.50" H x 49" W x 24.50" D 51.75" H

In-Stock Finishes Cherry Top/Silver Frame Graphite Top/Black Frame

Overall Size

with Casters



55153 Modular Study Carrel (24" x 36")

50.50" H x 37.50" W x 24.50" D 51.75" H



MODEL 55107 Quarter Round Table/Telephone Stand

Overall Size 29.50" H x 33.25" W x 23.25" D with Casters 30.75" H

In-Stock Finishes Cherry Top/Silver Frame Graphite Top/Black Frame Maple Top/Silver Frame



MODEL

Overall Size with Casters

In-Stock Finishes

Special Order Finishes



55245 Corner Connector Table (30" sides)

30" H x 29.50" W x 29.25" D 30.75" H

Cherry Top/Silver Frame Maple Top/Silver Frame Graphite Top/Black Frame

Walnut Top/Silver Frame



MODEL

55135 Sliding Door Credenza

29.50" H x 55.25" W x 20.50" D Overall Size

Leveling glides

Cherry, Graphite, Maple

In-Stock Finishes Base

112





Overall Size

Base

In-Stock Finishes



55148 Modular Privacy Station


45" H x 49" W x 24" D

Cherry, Graphite, Maple Leveling glides



Finishes below are for product on this page.

#### **Modular Furniture FINISHES**



Special Order Laminate Finishes-Model 55245



## FRAME FINISHES



# Product Specifications | Modular Furniture



MODEL

**55111** Multi-Use Modular Table (24" x 48")

Overall Size with Casters

In-Stock Finishes

27.50" H x 47.25" W x 23.75" D

28.75" H

Cherry Top/Silver Frame Graphite Top/Black Frame Maple Top/Silver Frame





LCS-100 Multi-Purpose Split-Level Stand

Overall Size Large Platform Small Platform

In-Stock Finishes

26" - 38" H x 31.50" W x 18" D 19.75" W x 17" D 11.75" W x 17.75" D

A4S-Maple Top/Silver Frame, A19B-Mahogany Top/Black Frame A45B-Cherry Top/Black Frame, A45S-Cherry Top/Silver Frame





MODEL

55248 Trapezoid Table

Overall Size with Casters

29.50" H x 46.25" W x 24" D 30.75" H

Cherry Top/Black Frame, Maple Top/Black Frame



Finishes below are for product on this page.


## Modular Furniture FINISHES

Modulai Turriture	TINISTIES	197500
Cherry	Graphite	Maple

## FRAME FINISHES

55260 Trapezoid Table

29.50" H x 60" W x 24 " D



## **LCS-100 FINISHES**



# Product Specifications | Desk & Table Accessories



MODEL 66200 Mobile Pedestal with 2 Drawers 24" H x 15.50" W x 23" D

66300 Mobile Pedestal with 3 Drawers

24" H x 15.50" W x 23 " D

Overall Size

Finish

Gray metal







29.75" H x 27.50" W x 19.75" D Overall Size

Cherry/Gray, Maple/Gray, Oak/Gray Finishes



29.50" H x 30" W x 23.25" D



23" H x 17" W x 21.25" D Cherry/Silver, Graphite/Black, Maple/Silver, Walnut/Silver

55151 Side Privacy Panel Set for Models 55103 and 55139

55106 Mobile File Pedestal





55150 Back Privacy Panel for Model 55103

55230 Bridge Table Top Connector

47.25" W x 23.50" D

55000 Series Desks

Cherry, Maple

Graphite, Walnut

21.50" H x 48" W x 1" D

Works with Model

MODEL

MODEL

Overall Size

Works with Model

Special Order Finishes

In-Stock Finishes

Overall Size

Finishes Cherry, Graphite, Maple



21.50" H x 36" W x 1" D









55152 Back Privacy Panel for Model 55139







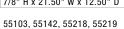
19" H x 24" W x 1" D

Cherry, Graphite, Maple

55103, 55139

55KBS Keyboard Tray for Training Tables

7/8" H x 21.50" W x 12.50" D











55000 Series Training Tables Silver

8" W x 12" H x 8" D

**55CPU** Attachable under desk CPU holder



Finishes below are for product on this page.

### Mobile Utility Tables, Bridge FINISHES



Special Order Laminate Finishes - Bridge



#### Mobile File Pedestal, Privacy Panels, Keyboard Tray FINISHES

13 K		50 8 8 M	
Cherry	Graphite	Maple	Walnut

# Product Specifications | Desk & Table Accessories



MT-CASTER Set of 4 Casters for MT Series Tables

1.50" W x 1.50" H x 1.50" D Overall Size Works with Models

MODEL

**Plastic Color** 

MT36RD, MT36SQ, MT42RD, MT42SQ Black





MODEL FTBASE Polished Aluminum Base (for 20" - 42" Tabletops)

Base Size 28.50" H x 19.50" W x 17.25" D

Polished Aluminium Base Finish





MODEL LTBASE-Small Chrome Base (for 20 - 36" Tabletops)

28.25" H x 24" W x 24" D Base Size

Base Finish



CBLTBASE Black Café Base (for 20" - 30" Tabletops) MODEL

39.50" H x 28.25" W x 28.25" D Base Size

Black, Chrome Base Finishes




1.25" H

MODEL

Overall Height

Any 55000 series table or desk with leveling glides (Casters replace glides) Black

**Plastic Color** 



**55CAS** Set of Casters for Training Tables & Modular Desks

MODEL MTBASE Metal Mesh Base (for 30" - 42" Tabletops)

Base Size 28.25" H x 21" W x 21" D

Base Finishes Silver metal with black mesh accents





MODEL LTBASE-Large Chrome Base (for 36" - 45" Tabletops)

28.25" H x 28.25" W x 28.25" D

Base Size

Base Finish





MODEL Base Size

CFTBASE Silver Café Base (for 20" - 30" Tabletops) 39.75" H x 16.50" W x 16.50" D

Silver metal **Base Finish** 



Finishes below are for product on this page.

## Caster & Table Base FINISHES

	0.00	73	
Black	Chrome	Silver Metal	Polished Aluminum

CCLTBASE Chrome Café Base (for 20" - 30" Tabletops)



MODEL T1X1 RiZe Privacy Station 1x1 Configuration (47" or 63" H)

Overall Footprint 3' 5.50" W x 3' 3.25" D 4' 4.50" W x 3' 3.25" D 5' 6.50" W x 3' 3.25" D

10' 10.50" W x 3' 3.25" D Width based on size of panel used. Width based on size of panel used.



T1X3 RiZe Privacy Station

1x3 Configuration (47" or 63" H)

9' 11.50" W x 3' 3.25" D 12' 8.50" W x 3' 3.25" D 16' 2.50" W x 3' 3.25" D

Width based on size of panel used.



MODEL T1X4 RiZe Privacy Station 1x4 Configuration (47" or 63" H)

Overall Footprint 13' 2.50" W x 3' 3.25" D 16' 10.50" W x 3' 3.25" D 21' 6.50" W x 3' 3.25" D Width based on size of panel used.



T1X2 RiZe Privacy Station

6' 8.50" W x 3' 3.25" D

8' 6.50" W x 3' 3.25" D

1x2 Configuration (47" or 63" H)

T1X5 RiZe Privacy Station 1x5 Configuration (47" or 63" H)

16' 5.50" W x 3' 3.25" D 21' 10.50" W x 3' 3.25" D 26' 10.50" W x 3' 3.25" D Width based on size of panel used.







T2X3 RiZe Privacy Station 2x3 Configuration (47" or 63" H) 9' 11.50" W x 6' 4.25" D

6' 8.50" W x 6' 4.25" D	9' 11.50" W x 6' 4.25" D
8' 6.50" W x 6' 4.25" D	12' 8.50" W x 6' 4.25" D
10' 10.50" W x 6' 4.25" D	16' 2.50" W x 6' 4.25" D
Width based on size of panel used.	Width based on size of panel used.

T2X4 RiZe Privacy Station

2x4 Configuration (47" or 63" H) 13' 2.50" W x 6' 4.25" D 16' 10.50" W x 6' 4.25" D 21' 6.50" W x 6' 4.25" D Width based on size of panel used.



T2X5 RiZe Privacy Station

MODEL T2X2 RiZe Privacy Station

2x5 Configuration (47" or 63" H)

2x2 Configuration (47" or 63" H)

16' 5.50" W x 6' 4.25" D Overall Footprint

21' 10.50" W x 6' 4.25" D 26' 10.50" W x 6' 4.25" D

Width based on size of panel used.

Panel Type Vinyl Colors In-Stock Frame Color Special Order Frame Color Desk Finishes

Overall Footprint

Translucent Polycarbonate Panels, Vinyl Gray, Beige

Black

Cherry/Silver, Maple/Silver



Finishes below are for product on this page.

## RiZe Workstation VINYL, LAMINATE & POLYCARBONATE FINISHES

	W W	668	2016	
Beige Vinyl	Gray Vinyl	Cherry Laminate	Maple Laminate	Translucent Polycarbonate

# Product Specifications | RiZe Workstations



6' 6.50" W x 6' 6.50" D

MODEL

MODEL

MODEL

Overall Footprint

**Overall Footprint** 

Overall Footprint

R1X1 RiZe Workstation

1x1 Configuration (47" or 63" H) 5' 6.50" W x 5' 6.50" D



R1X2 RiZe Workstation

1x2 Configuration (47" or 63" H)

R1X3 RiZe Workstation 1x3 Configuration (47" or 63" H)

10' 10.50" W x 5' 6.50" D	16' 2.50" W x 5' 6.50" D
12' 10.50" W x 6' 6.50" D	19' 2.50" W x 6' 6.50" D



R1X4 RiZe Workstation

1x4 Configuration (47" or 63" H)

R1X5 RiZe Workstation 1x5 Configuration (47" or 63" H)

21' 6.50" W x 5' 6.50" D 26' 10.50" W x 5' 6.50" D 25' 6.50" W x 6' 6.50" D 31' 10.50" W x 6' 6.50" D




R2X2 RiZe Workstation

2x2 Configuration (47" or 63" H) 10' 10.50" W x 10' 10.50" D

R2X3 RiZe Workstation 2x3 Configuration (47" or 63" H)

R2X4 RiZe Workstation 2x4 Configuration (47" or 63" H) 21' 6.50" W x 10' 10.50" D

16' 2.50" W x 10' 10.50" D 12' 10.50" W x 12' 10.50" D 25' 6.50" W x 12' 10.50" D 19' 2.50" W x 12' 10.50" D



MODEL

R2X5 RiZe Workstation

2x5 Configuration (47" or 63" H)

Overall Size 26' 10.50" W x 10' 10.50" D

31' 10.50" W x 12' 10.50" D

Panel Type Translucent Polycarbonate Panels, Vinyl Vinyl Colors Gray, Beige In-Stock Frame Color

Special Order Frame Color Black Cherry/Silver, Maple/Silver Desk Finishes



Finishes below are for product on this page.

## RiZe Workstation VINYL, LAMINATE & POLYCARBONATE FINISHES











P4725 RiZe All Vinyl Floor Panel (47" H) PG4725 RiZe Vinyl Floor Panel

with Translucent Top Panel (47"H)

47" H x 25" W x 2" D



47" H x 31" W x 2" D

P4731 RiZe All Vinyl Floor Panel (47"H) PG4731 RiZe Vinyl Floor Panel with Translucent Top Panel (47"H)

P4760 RiZe All Vinyl Floor Panel (47" H)

with Translucent Top Panel (47"H)

PG4760 RiZe Vinyl Floor Panel

47" H x 60" W x 2" D



P4737 RiZe All Vinyl Floor Panel (47" H) PG4737 RiZe Vinyl Floor Panel with Translucent Top Panel (47"H)

47" H x 37" W x 2" D







47" H x 48" W x 2" D

Overall Size

Overall Size

In-Stock Vinyl Colors Special Order Fabric Colors In-Stock Frame Finish Special Order Frame Finish Beige, Gray

Burgundy, Dark Blue, Grape

Gray Black

> P=Panel PG=Panel with Translucent Top Panel



P6325 RiZe All Vinyl Floor Panel (63" H) PG6325 RiZe Vinvl Floor Panel

with Translucent Top Panel (63"H) Overall Size

63" H x 25" W x 2" D

PG6331 RiZe Vinvl Floor Panel



63" H x 31" W x 2" D



P6331 RiZe All Vinyl Floor Panel (63"H) with Translucent Top Panel (63"H)



P6337 RiZe All Vinyl Floor Panel (63" H) PG6337 RiZe Vinvl Floor Panel with Translucent Top Panel (63"H)

63" H x 37" W x 2" D



P6348 RiZe All Vinyl Floor Panel (63"H) PG6348 RiZe Vinvl Floor Panel with Translucent Top Panel (63"H)

PG6360 RiZe Vinyl Floor Panel with Translucent Top Panel (63"H)

Overall Size

MODEL

63" H x 48" W x 2" D

63" H x 60" W x 2" D

In-Stock Vinyl Colors Special Order Fabric Colors In-Stock Frame Finish Special Order Frame Finish

Beige, Gray

Burgundy, Dark Blue, Grape Gray

Black P=Panel

PG=Panel with Translucent Top Panel



Finishes below are for product on this page.

## RiZe Floor Panel VINYL & POLYCARBONATE FINISHES

5,311,010	TATE OF THE PARTY	TEXTS MINT	ms.hpm	CHUS
STEELS S	3,550		5	
	12000			






Special Order Fabrics







# Product Specifications | RiZe Floor Panels, Components & Accessories



MODEL PG63 Polycarbonate Curved Panel (63" H)

Screen Material In-Stock Frame Finish Special Order Frame Finish

Overall Size

Curved translucent polycarbonate

63" H x 37" W x 3" D

Black



2" square x 47" or 63"

Black

Overall Sizes

Post Finish Special Order





MODEL

PS47 Floor Panel Supports (for 47" Floor Panels) PS63 Floor Panel Supports (for 63" Floor Panels)

23.50" W x 46" H x 2" D Overall Sizes

23.50" W x 62" H x 2" D

In-Stock Finish Gray Special Order Finish Black



55215 Task Light

MODEL Overall Size

1.25" H x 22.75" W x 3.50" D

**Metal Finish** 



POST47 Corner Connector Posts (for 47" Floor Panels)

POST63 Corner Connector Posts (for 63" Floor Panels)



55175 RiZe Hanging Flipper Door Cabinet (48")

15" H x 47.75" W x 13" D Overall Size In-Stock Finishes Cherry, Maple

Special Order Finishes

In-Stock Finishes

Special Order Finishes



Graphite, Walnut

MODEL 55185 RiZe Hanging Open Shelf (48")

12.60" H x 47.75" W x 11" D Overall Size

> Cherry/Silver, Maple/Silver Graphite/Black, Walnut/Silver



**55275** RiZe Hanging Flipper Door Cabinet (37")

15" H x 36.25" W x 13" D





55285 RiZe Hanging Open Shelf (37")

12.75" H x 36.25" W x 11" D



Finishes below are for product on this page

## RiZe Panel, Component & Accessories FINISHES

1000	56360	
Cherry	Maple	Translucent Polycarbonate

Special Order Laminate Finishes

Graphite	Walnut



1	1	-	X
N101	N102	N201	Nono

Seat Height Overall Size **Weight Capacity** 

N101 NET Swivel Chair N102 NET Swivel Chair with Gas Lift 18.50" 18.50" - 21.50" 31" H x 23.50" W x 24" D 30.50" - 33.25" H x 23.50" W x 24" D 300 lbs.

Seat Height Overall Size **Weight Capacity** 

N201 NET Circular Base Chair N202 NET 4-Leg Chair 18.25" 30.25" H x 22.50" W x 23.50" D 30.50" H x 23.25" W x 24.50" D 300 lbs.

16.50"

16.50"

16.50"

500 lbs. / Table - 30 lbs.

750 lbs. / Table - 30 lbs.

1000 lbs. / Table - 30 lbs.

NGT-2 NFT Small Glass Top Table

NB-3G NET 3-Unit Beam with 2 Seats & 1 Table

NB-4G NET 4-Unit Beam with 3 Seats & 1 Table

NB-5G NET 5-Unit Beam with 4 Seats & 1 Table

Metal Mesh Colors Frame Colors

Black, Gray, Marine, Orange, Red, Sky Blue, Yellow Gray Plastic/Gray Steel

NB-3 NET 3-Unit Beam with 3 Seats

NB-4 NET 4-Unit Beam with 4 Seats

NB-5 NET 5-Unit Beam with 5 Seats

30" H x 83" W x 24.75" D

30" H x 109" W x 24.75" D

30" H x 126" W x 24.75" D

750 lbs.

17.50"

1000 lbs.

17.50"

1250 lbs.









MODEL











Tab	le H	eight
0ve	rall	Size
Weight	Cap	acity

**Metal Mesh Colors** Black, Gray, Marine, Orange, Red, Sky Blue, Yellow Frame Colors Gray Plastic/Gray Steel

> NB=NET Beam G=Glass Table













**Weight Capacity** 

Base Finish

NGT-1 NET Large Glass Top Table MODEL


29.50" H x 27.50" Dia.	23.50" H x 17.75" Dia.
100 lbs.	100 lbs.

Glass

1/2" thick, frosted, tempered glass



Finishes below are for product on this page.



## **NET Seating & Table FINISHES**

Gray Plastic & Metal Frame	Frosted Tempered Glass

# Product Specifications | Cluster Table & Retro Bench



29.50" H x 47.50" W x 64.25" D





1004 Cluster Table with Stainless Steel Top (24" x 48")

1004-SS Cluster Table with Stainless Steel Top and

Stainless Steel Seats (24" x 48")

1005 Cluster Table with Stainless Steel Top (30" x 48")

**1007M** Retro Bench (30" x 48") Middle support—enter both sides

1007W Retro Bench (30" x 48") End support—enter one side



MODEL 1002 Cluster Table with Laminate Top (24" x 48") 1002-SS Cluster Table with Laminate Top and

Stainless Steel Seats (24" x 48")

Seat Height 18"

Overall Size

1003 Cluster Table with Laminate Top (30" x 48") 1003-SS Cluster Table with Laminate Top and

1005-SS Cluster Table with Stainless Steel Top and Stainless Steel Seats (30" x 48") Stainless Steel Seats (30" x 48")

29.50" H x 47.50" W x 71" D Overall Size Seat Height

18"

Black, Blue, Maroon, Red, Yellow, Stainless Steel (1002-SS, 1003-SS, 1004-SS, 1005-SS) Seat Colors Top Finishes Beige Nebula, Gray Nebula, Blue, Red, Yellow

Base Finish Black Metal

SS=Stainless Steel Seat







1006M Retro Bench (24" x 48") Middle support—enter both sides 1006W Retro Bench (24" x 48") End support—enter one side

Overall Size 39.50" H x 68" W x 48" D

Seat Height

Seat Colors Black, Blue, Red Top Finish Stainless Steel Base Color Black Metal

M=Middle Support W=End Support



Finishes below are for product on this page.

#### **Cluster Table Seat FINISHES**

Black	Blue	Maroon	Red	Yellow	Stainless Steel

## **Cluster Table Top FINISHES**

Beige Nebula	Gray Nebula	Blue	Red	Yellow	Stainless Steel

#### Retro Bench Seat FINISHES

netio delicii seat finishes			
Black Blu	le	Red	

## **Retro Bench Top FINISH**



# Product Specifications | ReadyLink™, InterPlay & Uno Seating



Overall Size with Tablet Up Weight Capacity

211 ReadyLink™ Add-On Chair 211T ReadyLink™ Add-On Chair with Tablet 212 ReadyLink™ Row Starter Chair 212T ReadyLink™ Row Starter Chair with Tablet

32" D

18.50"

500 lbs.

822 InterPlay Sofa — Two Tablets

421 Uno Pillow Back Seat

62" W (82" w/tablets turned out) x 33" H x 32.50" D

17.25" 34.25" H x 24.50" W x 24.50" D

250 lbs.

Vinyl Colors In-Stock Frame Color Special Order Frame Color Tablet Color

ReadyLink™ Vinyl: Blue, Charcoal, Maroon, Peach Silver

Black Black







822

MODEL

Weight Capacity

Back Fabric Colors Seat Poly Colors

Seat Height Overall Size

**Tablet Colors** 

18.50" 33" W (43" w/tablet turned out) x 33" H x 32" D

Geometrix Fabric: Nickel, Plum

Geometrix PVC-Free Polyurethane: PU606-Black, PU607-Taupe Bronze, Tungsten

There is no option for fabric seats.

821 InterPlay Chair — Right Tablet Only











Overall Size Weight Capacity

Back Fabric Colors Seat Poly Colors 420 Uno Lounge Chair

17"	17"
31" H x 20.50" W x 28.25" D	23.75" H x 20.50" W x 21.50" D
250 lbs.	

422 Uno Backless Seat	423 Uno Wedge Seat	
17"	17"	
31" H x 20.50" W x 21.50" D	17" H x 12" W (4" at small side) x 21.50" D	
250 lbs.	250 lbs.	

Geometrix Fabric: Blue Jay, Copper, Nickel, Plum Geometrix PVC-Free Polyurethane: PU605-Navy, PU606-Black, PU607-Taupe, PU608-Brown

There is no option for fabric seats. Models 422 & 423 are available in PVC Free Polyurethane covering only.



Finishes below are for product on this page.

## ReadyLink™ VINYL

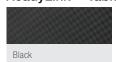


## ReadyLink™ Tablet FINISH



## Geometrix FABRIC & AMAB PVC-FREE POLYURETHANE





## InterPlay Series Tablet FINISHES

Bronze	Tungsten

# Product Specifications | Reception Seating













Seat Height Overall Size

Weight Capacity

Fabric Colors Vinyl Colors









Seat Height Overall Size Weight Capacity



Seat Height

Overall Size Weight Canacity

**Fabric Colors** Vinyl Colors



403 Guest/Reception Chair

33" H x 24.75" W x 26.50" D

33" H x 21.75" W x 26.50" D

405 Armless Guest/Reception Chair

407 Big & Tall Guest/Reception Chair

35" H x 27.50" W x 28.50" D

35" H x 27.50" W x 28.50" D

407-VAM Big & Tall Vinyl Guest/Reception Chair

409 Big & Tall Armless Guest/Reception Chair

409-VAM Big & Tall Vinyl Armless Guest/Reception Chair

405-VAM Vinyl Armless Guest/Reception Chair

18.50"

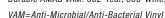
250 lbs.

250 lbs.

18.50"

400 lbs.

403-VAM Vinyl Guest/Reception Chair



503-L Leather Guest/Reception Chair

32.75" H x 25" W x 27" D



Seat Height

Overall Size

Weight Capacity Leather Color

250 lbs

MODEL

Black

18.75"



Finishes below are for product on this page

## Icon FABRIC
















## **AMAB VAM DURABLE VINYL**



# Product Specifications | Reception Seating









Weight Capacity

MODEL Seat Height Overall Size

404 Manor Series Guest/Reception Chair 404-VAM Manor Series Vinyl Guest/Recept

tion Chair	00.50#	
1: Ob-:-		ŭ

30.50"

45" H x 24.25" W x 25" D

411 Europa Stack Chair with Arms

404-C Manor Series Café Height Chair

408-C Manor Series Armless Café Height Chair

8"	30.50"
3" H x 24" W x 23.50" D	45" H x 24.50" W x 25" D
50 lbs.	

Fabric Colors Icon Fabric: 801-Gray, 802-Teal, 803-Wine, 804-Navy, 805-Black Vinyl Colors AMAB Durable VAM: 602-Teal, 603-Wine, 604-Charcoal, 605-Navy, 606-Black Aspen, Duo, Mime, Sunburst, Vario, Ybor (See pages 144 & 145) **Elements Patterns** 

408-VAM Manor Series Armless Vinyl Guest/Reception Chair

VAM=Anti-Microbial/Anti-Bacterial Vinyl

33" H x 21.25" W x 23.25" D

410 Europa Stack Chair

414 Danbelle Reception Chair

408 Manor Series Armless Guest/Reception Chair













Seat Height Weight Capacity



MODEL



Icon Fabric: 801-Gray, 802-Teal, 803-Wine, 804-Navy, 805-Black AMAB Durable VAM: 602-Teal, 603-Wine, 604-Charcoal, 605-Navy, 606-Black **Elements Patterns** Aspen, Duo, Mime, Sunburst, Vario, Ybor (See pages 144 & 145) VAM=Anti-Microbial/Anti-Bacterial Vinyl







MODEL Overall Size

Plastic Color

Weight Capacity

Accessory

18.50" (21" w/casters) 33.25" H (35.75" H w/casters) x 20.75" W x 21.75" D 33.25" H (35.75" H w/casters) x 23.50" W x 21.75" D

250 lbs Model 412-Europa Back Cushion in Blue, Green, Red or White stripe (See Page 142)







Seat Height

MODEL

Overall Size

**Weight Capacity** 

33.25" H x 22" W x 25.75" D Fabric Colors







Black, Chrome, Silver VAM=Anti-Microbial/Anti-Bacterial Vinyl

414-VAM Danbelle Vinyl Reception Chair

Finishes below are for product on this page.

### Icon FABRIC
















### Viva FABRIC

124














### AMAB VAM DURABLE VINYL



# Product Specifications | Stack Seating









Seat Height Overall Size



MODEL





300-SV-VAM Vinyl Comfort Class Stack Chair

300-SV Comfort Class Stack Chair

35" H x 21.75" W x 24" D







Seat Height Overall Size

Weight Capacity

Book Rack: 300-BR, Kneeler: 300-K, Dolly: 300-DOLLY

In-Stock Vinyl Colors Special Order Vinyl Color

Accessories Fabric Colors

Icon Fabric: 801-Gray, 803-Wine, 804-Navy Pinpoint: 3145-Navy Pinpoint, 3165-Burgundy Pinpoint AMAB Durable VAM: 603-Wine, 605-Navy 606-Black

300-XL Comfort Class Big & Tall Arm Chair

Icon Fabric: 801-Gray, 803-Wine, 804-Navy

VAM=Anti-Microbial/Anti-Bacterial Vinyl

300-XL-VAM Vinyl Comfort Class Big & Tall Arm Chair

18.50







Seat Height Overall Size **Weight Capacity** 

MODEL

Accessories Fabric Colors

Pinpoint: 3145-Navy Pinpoint, 3165-Burgundy Pinpoint In-Stock Vinyl Colors Special Order Vinyl Color

18.75"

AMAB Durable VAM: 603-Wine, 605-Navy 606-Black


35" H x 29.25" W x 25.25" D

Kneeler: 300-K, Dolly: 300-DOLLY

Finishes below are for product on this page.

AMAR VAM DURARI E VINVI

AIVIAD VAIVI DUNABLE VIIVIL				
<b>603</b> -Wine	<b>605</b> -Navy			



## **Dolce PLASTICS**



## Icon FABRIC







3145-Navy Pinpoint

Pinpoint FABRIC 3165-Burgundy Pinpoint

## MODEL Seat Height

Overall Size Weight Capacity 202 Martisa Series Plastic Stack Chair

17 25"

30" H x 20.25" W x 20.25" D

250 lbs.

Plastic Colors Insignia Plastic: A02-Black, A10-Wine, A11-Navy

Frame Colors Black, Silver



305-16 Rico Stack Chair (16" seat height)

29.75" H x 22.25" W x 23.50" D











Seat Height

Overall Size

**Weight Capacity** 



Casters: 305-CASTER, Dolly for 305, 305-16 & 306: 305-DOLLY, Dolly for 305-12 & 305-14: 305-14-DOLLY Dolce Plastic: PO-Black, P1-Red, P17-Burgundy, P23-Lemon Yellow, P46-Navy, P52-Lime Green











**Plastic Colors** 





31.75" H x 25.25" W x 24.50" D

306 Rico Stack Chair with Arms

P46-Navy, P52-Lime Green

Casters: 305-CASTER, Ganging Bracket: 306-GB, Dolly: 305-DOLLY

Dolce Plastic: P0-Black, P1-Red, P17-Burgundy, P23-Lemon Yellow,



Finishes below are for product on this page.

## Insignia PLASTIC

	7	
A02-Black	A10-Wine	A11-Navy

#### Dolce PLASTIC

DOICE FLASTIC					
PO-Black	P1-Red	P17-Burgundy	P23-Lemon Yellow	P46-Navy	P52-Lime Green

# Product Specifications | Stack Seating





Seat Height 18.75" (Model: 310-P = 18.25")

Overall Size Weight Capacity Accessories

Fabric Colors Plastic Colors Vinyl Colors

MODEL 310-F Stack Chair with Fabric Seat & Back 310-P Stack Chair with Plastic Seat & Back 310-VAM Stack Chair with Vinyl Seat & Back

310-VAM-A Stack Chair with Vinyl Seat & Back with Arms 18.75" (Model: 310-PA = 18.25") 33.25" H x 21.50" W x 23" D 33.25" H x 23.75" W x 23" D 250 lbs.

310-FA Stack Chair with Fabric Seat & Back with Arms

310-PA Stack Chair with Plastic Seat & Back with Arms

310-P Stack Chair with Plastic Seat & Back

18.25"

Tablet: 310-TABLET, Dolly: 310-DOLLY, Arms: A310N Icon Fabric: 801-Gray, 803-Wine, 804-Navy, 805-Black Insignia Plastic: A01-Gray, A02-Black, A10-Wine, A11-Navy AMAB Durable VAM: 602-Teal, 603-Wine, 604-Charcoal, 605-Navy, 606-Black

> Chairs with arms are not stackable. VAM=Anti-Microbial/Anti-Bacterial Vinyl

320-F Stack Chair with Fabric Seat & Back

320-VAM Stack Chair with Vinyl Seat & Back





Weight Capacity

300 lbs Accessory Fabric Colors

Plastic Colors

Dolly: 320-DOLLY Icon Fabric: 801-Gray, 803-Wine, 804-Navy, 805-Black

19.25"

31.25" H x 21" W x 21" D

Dolce Plastic: P0-Black, P07-Dark Gray, P17-Burgundy, P46-Navy Vinyl Colors AMAB Durable VAM: 602-Teal, 603-Wine, 604-Charcoal, 605-Navy, 606-Black

VAM=Anti-Microbial/Anti-Bacterial Vinyl



Finishes below are for product on this page.

## Icon FABRIC



## Insignia PLASTIC



## **Dolce PLASTIC**

PO-Black	P07-Dark Gray	P17-Burgundy	P46-Navy

#### AMAR VAM DURARI E VINYI

<b>602</b> -Teal	<b>603</b> -Wine	604-Charcoal	<b>605</b> -Navy	606-Black

Seat Height

Overall Size

902 UtiliStool 902-DK UtiliStool with Drafting Kit 902-VAM Vinyl UtiliStool 902-VAM-DK Vinyl UtiliStool with Drafting Kit

18.50" - 22.50" 26.25" - 30.25" or 29.75" - 33.25" 18.50" - 22.50" H x 23.75" W x 23.75" D 26.25" - 30.25" or 29.75" - 33.25" H x 23.75" W x 23.75" D

250 lbs.

Fabric Colors Vinyl Colors Elements Patterns

Weight Capacity

Valor Fabric: 131A-Dark Gray, 133-Blue, 135-Black, 451-Burgundy, 452-Teal AMAB Durable VAM: 602-Teal, 603-Wine, 605-Navy, 606-Black

Olympus, Ybor

VAM=Anti-Microbial/Anti-Bacterial Vinyl





# MODEL

18.75" - 22.75" Seat Height

910 Anatomy Chair

Overall Size 27.75" - 31.75" H x 21.25" W x 22" D

**Weight Capacity** 

Vinyl Colors Elements Pattern

Anatomy Chair Vinyl: Black, White Capreni (See pages 144 & 145)



Finishes below are for product on this page.

# elements by ofm inc. See Pages 144 & 145



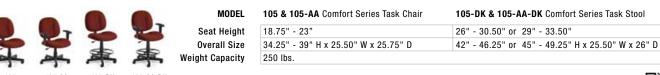
## AMAR VAM DURARI E VINVI

AIVIAD VAIVI DURABLE VIINTE						
	CHICAGO CONTRACTOR	AL SHEW AS A SHEW				
	HISTORIA CANDONI DI		A STATE AND A STATE OF THE STAT			
<b>602</b> -Teal	<b>603</b> -Wine	<b>605</b> -Navy	606-Black			

## Valor FARRIC

Valoritabilio		到最大		
131A-Dark Gray	<b>133</b> -Blue	<b>135</b> -Black	451 - Burgundy	<b>452</b> -Teal

# Product Specifications | Task Seating



Icon Fabric: 801-Gray, 802-Teal, 803-Wine, 804-Navy, 805-Black, 806-Taupe, 807-Green

118-2-DK & 118-2-AA-DK Posture Series Task Stool

25.50" - 30" or 28.50" - 33"

119-VAM-DK & 119-VAM-AA-DK

Straton Series Vinyl Posture Task Stool

44.50" - 49" or 47.50" - 52" H x 25.25" W x 27" D

25.50" - 29.75" or 28.50" - 32.75"

122-DK Computer Task Stool







Overall Size Weight Capacity

18.25" - 22.50"

36" - 40.25" H x 26.25" W x 28.25" D 43" - 47.50" or 46" - 50.50" H x 26.25" W x 28.25" D Icon Fabric: 801-Gray, 802-Teal, 803-Wine, 804-Navy, 805-Black, 806-Taupe, 807-Green Fabric Colors

118-2 & 118-2-AA Posture Series Task Chair









Seat Height

Overall Size **Weight Capacity** 

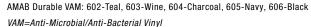
Vinyl Colors

18.25" - 22.75" 37" - 41.50" H x 25.25" W x 27" D 250 lbs

Straton Series Vinyl Posture Task Chair

119-VAM & 119-VAM-AA

122 Computer Task Chair











Seat Height Overall Size Weight Capacity

Fabric Colors

26.25" - 30" or 29.25" - 33" 39" - 42.50" H x 26.75" W x 27" D 46.25" - 49.75" or 49.25" - 52.75" H x 26.75" W x 27" D

Icon Fabric: 801-Gray, 802-Teal, 803-Wine, 804-Navy, 805-Black



Finishes below are for product on this page.

Icon FABRIC				
<b>801</b> - Gray	<b>802</b> -Teal	<b>803</b> -Wine	<b>804</b> -Navy	<b>805</b> -Black
<b>806</b> -Taupe	<b>807</b> -Green			

#### AMAR VAM DURABI E VINYI

<b>602</b> -Teal	<b>603</b> -Wine	604-Charcoal	<b>605</b> -Navy	606-Black

MODEL Seat Height Overall Size **Neight Capacity** 

**Fabric Colors Elements Patterns** 

#### 125-DK Ergonomic Task Stool 125 Ergonomic Task Chair

19" - 22.75"	26.75" - 30.25" or 29.75" - 33.25"
42" - 45.50" H x 28.75" W x 31.50" D	48" - 51.50" or 51" - 54.50" H x 28.75" W x 31.50" D
250 lbs	

130-DK & 130-AA3-DK

Modern Mesh Ergonomic Task Stool

27.25" - 31.50" or 30.25" - 34.50"

44.50" - 48.75" or 47.50" - 51.75" H x 26.25" W x 26.25" D

Icon Fabric: 801-Gray, 802-Teal, 803-Wine, 804-Navy, 805-Black Chauncey, Mime (See pages 144 & 145)



Plastic Colors

Seat Height Overall Size

250 lbs.

Frame Colors Black, Silver

AA=Arms

DK=Drafting Kit





















Fabric/Mesh Colors

Seat Height

Overall Size Weight Capacity

MODEL 130 & 130-AA3

Modern Mesh Ergonomic Task Chair 19.25" - 23.50" 38.50" - 42.75" H x 26.25" W x 26.25" D 250 lbs.

A01-Gray, A03-Wine, A04-Navy, A05-Black AA3=Arms











Seat Height Overall Size Weight Capacity

Fabric Colors

150 & 150-AA Lite Use Task Chair 150-DK & 150-AA-DK Lite Use Task Stool

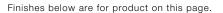
16.75" - 21.25"	24.25" - 29" or 27.25" - 32"
31.75" - 36.50" H x 24.75" W x 24.75" D	39.25" - 44" or 42.25" - 47" H x 24.75" W x 24.75" D
250 lhs	

Nuvo Fabric: 119-Blue, 120-Teal, 122-Burgundy, 126-Black, 128-Dark Gray AA=Arms



by ofm inc.

See Pages 144 & 145



## Icon FABRIC













elements

## Model 130 FABRIC & MESH



## **Nuvo FABRIC**

130

对有性能	为。其中	<b>製工工</b>	建體	
<b>119</b> -Blue	<b>120</b> -Teal	<b>122</b> -Burgundy	<b>126</b> -Black	<b>128</b> -Dark Gray

# Product Specifications | Task Seating





200 Martisa Series Plastic Task Chair

Seat Height

Overall Size

Weight Capacity

16" - 19.50" 29" - 32.75" H x 25.50" W x 25.50" D



200-DK Martisa Series Plastic Stool

36.75" - 40.25" or 39.75" - 43.25" H x 25.50" W x 25.50" D

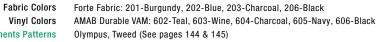
23.50" - 27" or 26.50" - 30"

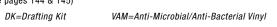




241 & 241-AA 24-Hour Task Chair 241-DK & 241-AA-DK 24-Hour Task Stool 241-VAM & 241-VAM-AA 24-Hour Vinyl Task Chair 241-VAM-DK & 241-VAM-AA-DK 24-Hour Vinyl Task Stool

241 TAIN & 241 TAIN AN 21 Hour Vingi laok V	Than Ett tam br & Ett tam An br Et Hour Villy Lask older
19" - 22.50"	25.75" - 29.50" or 28.75" - 32.50"
37" - 40.50" H x 27" W x 29.50" D	43.75" - 47.25" or 46.75" - 50.25" H x 27" W x 29.75" D
250 lba	









Seat Hei Overall S **Weight Capacity** 

Fabric Colors

247 24-Hour/Big & Tall Task Chair 247-VAM 24-Hour/Big & Tall Vinyl Task Chair


ight	19.50" - 23"
Size	38.75" - 42.25" H x 28.75" W x 28.75"
city	400 lhs


Forte Fabric: 201-Burgundy, 202-Blue, 203-Charcoal, 206-Black Vinyl Colors AMAB Durable VAM: 603-Wine, 604-Charcoal, 605-Navy, 606-Black Elements Patterns Aspen, Sunburst, Ybor (See pages 144 & 145) VAM=Anti-Microbial/Anti-Bacterial Vinyl



Finishes below are for product on this page.

## Forte FABRIC









## **AMAB VAM DURABLE VINYL**



325-VAM

Seat Height

Overall Size **Weight Capacity** 

MODEL

Seat Height **Weight Capacity** 

**Fabric Colors** 

Overall Size

Plastic Color VAM-Vinvl Colors

Seat Height

Overall Size

MODEL

**Weight Capacity** 

AMAB Durable VAM: 602-Teal, 603-Wine, 604-Charcoal, 605-Navy, 606-Black Elements Patterns

Idiom, Interplay, Olympus, Tessuto (See pages 144 & 145)

with Plastic Seat

with Vinyl Seat

19.25" - 22.75"

with Plastic Seat

with Vinyl Seat

19.25" - 22.75"

Star Fabric: All

A02-Black

18.50"

250 lbs.

250 lbs.

VAM=Anti-Microbial/Anti-Bacterial Vinyl

326 & 326-AA3 Stars Task Chair

33.75" - 37.50" H x 25" W x 25" D

336 & 336-AA3 Moon Task Chair

336-P & 336-P-AA3 Moon Task Chair

336-VAM & 336-VAM-AA3 Moon Task Chair

326-P & 326-P-AA3 Stars Task Chair

326-VAM & 326-VAM-AA3 Stars Task Chair

325 Stars Stack Chair with Fabric Seat

32.25" H x 21.75" W x 22" D

31.50" H x 21.75" W x 23" D

325-P Stars Stack Chair with Plastic Seat

325-VAM Stars Stack Chair with Vinyl Seat

335 Moon Stack Chair with Fabric Seat

335-P Moon Stack Chair with Plastic Seat

335-VAM Moon Stack Chair with Vinyl Seat



326-DK & 326-AA3-DK Stars Task Stool

26.75" - 30.25" or 29.75" - 33.25"

336-DK & 336-AA3-DK Moon Task Stool

26.75" - 30.25" or 29.75" - 33.25"

336-P-DK & 336-P-AA3-DK Moon Task Stool

336-VAM-DK & 336-VAM-AA3-DK Moon Task Stool

40.50" - 43.25" or 43.50" - 46.25" H x 25" W x 25" D

with Plastic Seat

with Vinvl Seat

with Plastic Seat

with Vinyl Seat

326-P-DK & 326-P-AA3-DK Stars Task Stool

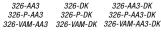
326-VAM-DK & 326-VAM-AA3-DK Stars Task Stool

41.25" - 45" or 44.25" - 48" H x 25" W x 25" D











326-P-AA3-DK





























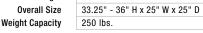














45.75" H x 21.50" W x 23" D

A02-Black Plastic Color **VAM-Vinyl Colors** Flements Patterns

AMAB Durable VAM: 602-Teal, 603-Wine, 604-Charcoal, 605-Navy, 606-Black Idiom, Interplay, Olympus, Tessuto (See pages 144 & 145)

328C Stars Café Height Chair with Fabric Seat and Chrome Frame | 328S Silver Frame 328C-P Stars Café Height Chair with Plastic Seat and Chrome Frame | 328S-P Silver Frame 328C-VAM Stars Café Height Chair with Vinyl Seat and Chrome Frame | 328S-VAM Silver Frame

338C Moon Café Height Chair with Fabric Seat and Chrome Frame | 338S Silver Frame 338C-P Moon Café Height Chair with Plastic Seat and Chrome Frame | 338S-P Silver Frame 338C-VAM Moon Café Height Chair with Vinyl Seat and Chrome Frame | 338S-VAM Silver Frame

AA3=Arms VAM=Anti-Microbial/Anti-Bacterial Vinyl





328C / 328S 328C-VAM / 328S-VAM





338C / 338S 338C-P / 338S-P

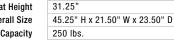
Overall Size **Weight Capacity** 

**Fabric Colors Elements Patterns** 

Seat Height

Seat Height

Plastic Color VAM-Vinyl Colors



31.25"

250 lbs.

Star Fabric: All

AMAB Durable VAM: 602-Teal, 603-Wine, 604-Charcoal, 605-Navy, 606-Black Idiom, Interplay, Olympus, Tessuto

VAM=Anti-Microbial/Anti-Bacterial Vinyl



# Product Specifications | Stars & Moon Beam Seating



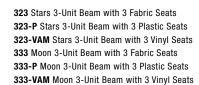
333-P 333-VAM





324T-P

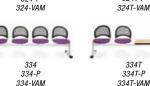
Seat Height Table Size Overall Size Weight Capacity



323T Stars 3-Unit Beam with 2 Fabric Seats & 1 Table 323T-P Stars 3-Unit Beam with 2 Plastic Seats & 1 Table 323T-VAM Stars 3-Unit Beam with 2 Vinvl Seats & 1 Table 333T Moon 3-Unit Beam with 2 Fabric Seats & 1 Table 333T-P Moon 3-Unit Beam with 2 Plastic Seats & 1 Table 333T-VAM Moon 3-Unit Beam with 2 Vinyl Seats & 1 Table

19.75"	
	20" x 20"
34.50" H x 73.25" W x 21.50" D	
750 lbs. (250 lbs. per seat)	







Fabric Colors Plastic Color VAM-Vinyl Colors Top Finishes Elements Patterns

MODEL 324 Stars 4-Unit Beam with 4 Fabric Seats 324T Stars 4-Unit Beam with 3 Fabric Seats & 1 Table 324-P Stars 4-Unit Beam with 4 Plastic Seats 324T-P Stars 4-Unit Beam with 3 Plastic Seats & 1 Table 324-VAM Stars 4-Unit Beam with 4 Vinyl Seats 324T-VAM Stars 4-Unit Beam with 3 Vinyl Seats & 1 Table 334 Moon 4-Unit Beam with 4 Fabric Seats 334T Moon 4-Unit Beam with 3 Fabric Seats & 1 Table 334-P Moon 4-Unit Beam with 4 Plastic Seats 334T-P Moon 4-Unit Beam with 3 Plastic Seats & 1 Table 334-VAM Moon 4-Unit Beam with 4 Vinyl Seats 334T-VAM Moon 4-Unit Beam with 3 Vinyl Seats & 1 Table

20" x 20" 34.50" H x 97.75" W x 21.50" D 1000 lbs. (250 lbs. per seat)

Star Fabric: All A02-Black AMAB Durable VAM: 602-Teal, 603-Wine, 604-Charcoal, 605-Navy, 606-Black Cherry, Gray, Mahogany, Oak Idiom, Interplay, Olympus, Tessuto T=Table P=Plastic VAM=Anti-Microbial/Anti-Bacterial Vinyl



Textiles below are available on all Stars & Moon Series Seating

#### Star FARRIC

Stal LADRIC					
2201-Shamrock Green	2202-Lavender	<b>2203</b> -Navy	2204-Colonial Blue	2205-Golden Flax	2206-Cornflower Blue
0007 ( (	OOOO Caral Diale	2222 1/1	2010 0 10		2010 011 0
2207-Sage Green	2208-Coral Pink	<b>2209</b> -Khaki	2210-Royal Blue	<b>2211</b> - Burgundy	2213-Slate Gray
<b>2214</b> -Plum	<b>2218</b> -Putty	2221-Forest Green	<b>2224</b> -Black		
ZZIT HUIII	ZZ10 ratty	ZZZ i rorost droom	LLLY DIGGIN		

### **AMAB VAM DURABLE VINYL**

W. B. Will BOTH IDEE VIIVE				
<b>602</b> -Teal	<b>603</b> -Wine	<b>604</b> -Charcoal	<b>605</b> -Navy	606-Black





Insignia PLASTIC

A02-Black

# Product Specifications | Executive Seating



MODEL Seat Height

Overall Size

Weight Capacity

Fabric Colors

452 Stature Series Executive High Back Conference Chair

19.25" - 22.75"

453 Stature Series Executive Mid-Back Conference Chair 455 Stature Series Executive Mid-Back Guest Chair

19.25"

509-LX Leatherette

515-L Sharp Series Executive

Mid-Back Leather Guest Chair

43.25" - 46.75" H x 28" W x 28.75" D | 40.75" - 44.50" H x 28" W x 28.50" D | 40.75" H x 27" W x 27.50" D

Cameo Fabric: 301-Gray Carbon, 302-Teal, 303-Burgundy, 304-Navy



MODEL Seat Height Overall Size

**Weight Capacity** Leather Color

500-L Promotional High Back Leather Chair 20.25" - 24.50" 45" - 49.25" H x 28" W x 30.75" D 250 lbs.

19.75" - 24.50"

507-LX Leatherette

High Back Chair

505-L Executive/Conference Leather Chair

38" - 42.25" H x 26.50" W x 30.25" D

Black






MODEL Weight Capacity

Seat Height Overall Size

Leather Colors Black, Navy



508-LX Leatherette







509-LX

Seat Height Overall Size Weight Capacity

Leatherette Color

18.75" - 22.50" 44.50" - 48.50" H x 28.75" W x 31.75" D | 39.50" - 43.25" H x 26.75" W x 29" D | 41.75" H x 25.50" W x 27.50" D

MODEL

250 lbs.

Mid-Back Leather Chair

511-L Sharp Series Executive

Mid-Back Chair



Mid-Back Guest Chair







Seat Height Overall Size Weight Capacity

MODEL

45.50" - 49.50" H x 28" W x 28.25" D 41.50" - 45.50" H x 28" W x 29.25" D 40.25" H x 25.50" W x 28.50" D 250 lbs.

High Back Leather Chair

510-L Sharp Series Executive

Black Leather Color



Finishes below are for product on this page.

## Cameo FABRIC









#### **LEATHER**





LEATHERETTE



# Product Specifications | Executive Seating









Weight Capacity





























Seat Height

Overall Size



MODEL 516-LX Stimulus Series Leatherette 517-LX Stimulus Series Leatherette 518-LX Stimulus Series Leatherette

Executive Mid-Back Chair

19.75"

40.75" - 44.75" H x 28" W x 31" D 41.75" H x 25.50" W x 27.75" D

Executive High Back Chair

44" - 48" H x 28" W x 31.75" D

18.75" - 22.75"

250 lbs.



Seat Height



Fabric Colors

Leather Color



18" - 21.50"



Cameo Fabric: 301-Gray Carbon, 302-Teal, 303-Burgundy, 304-Navy

520-L Executive/Conference High Back Leather Chair

41.75" - 45.25" H x 28.25" W x 33" D



Specifications

135

Executive Mid-Back Guest Chair



## Cameo FABRIC
















# Product Specifications | Executive Seating







Weight Capacity

MODEL 560-L Apex Series Executive

High Back Leather Chair Seat Height 19.25" - 22.25" Overall Size 44.50" - 47.25" H x 29" W x 31" D | 38.75" - 41.75" H x 29" W x 31" D | 39.50" H x 25.25" W x 26.75" D

250 lbs. Leather Color Black **Wood Finishes** Cherry, Mahogany

18.50" - 21"

580 Parker Ridge Series



565-L Apex Series Executive

18.50"

Mid-Back Leather Guest Chair





MODEL

Seat Height Overall Size **Weight Capacity** 

Mesh Color

43.75" - 50.50" H x 29.25" W x 31.25" D 250 lbs. Fabric Color Black

**Executive Mesh Chair with Headrest** 



595-F Talisto Series

595-L Talisto Series

Executive Mid-Back

Executive Mid-Back

Fabric & Mesh Guest Chair

Leather & Mesh Guest Chair











Seat Height Overall Size **Weight Capacity** 

**Fabric Color** Leather Color Mesh Color



18.50" - 21.50"	18.50" - 21.50"	19"
49.50" - 52.25" H x 28.50" W x 28.50" D	42.25" - 45" H x 28.50" W x 28.50" D	42.25" H x 27.75" W x 27.75"
250 lbs.		

561-L Apex Series Executive

19.25" - 21.75"

Mid-Back Leather Chair

581 Parker Ridge Series

**Executive Mesh Chair** 

35.75" - 41" H x 29.25" W x 29.25" D





Finishes below are for product on this page.

## Apex Series Arm & Base FINISHES



Parker Ridge Series FABRIC & MESH





#### Talisto Series FABRIC or LEATHER & MESH



136

# Product Specifications | Executive Seating



MODEL Seat Height Overall Size Fabric Colors



606 Executive/Conference Chair with Adjustable Arms 19" - 22.75"

610 "AirFlo" Series Mesh Task Chair

39" - 41.75" H x 28.75" W x 29.50" D

39.25" - 42.75" H x 28.75" W x 28.75" D 250 lbs.







MODEL Seat Height Overall Size Weight Capacity

Fabric Colors

Mesh Color







19v0 Weight

Fabric Colors

MODEL 640 Posture Task Chair



Seat Height Overall Size

611 Ergonomic Manager's Chair

at Height	18.50" - 23"
erall Size	37.25" - 44" H x 27" W x 28.25" D
Capacity	250 lbs.

19.25" - 22.50"







Fabric Colors

17 75" - 22"

17.70					
38.50" -	42.50"	Нх	29"	W x	30.75
250 lbs.					

Gala Fabric: 206-Black, 237-Navy, 238-Wine, 239-Gray, 240-Teal



Finishes below are for product on this page.

## Cameo FABRIC









### Gala FABRIC













## Legend FABRIC









## Viva FABRIC









# Product Specifications | Executive Seating



MODEL

Overall Size

Weight Capacity

250 lbs. Back Fabric Colors

650 "AirFlo" Series Executive Chair 651 "AirFlo" Series Executive Chair with Silver Accents 18.75" - 22.25" 21.25" - 24.50" 39" - 42.50" H x 28.75" W x 28.75" D 39.75" - 43.25" H x 27" W x 28.50" D

M10-Blue, M11-Black, M12-Gray, M13-Burgundy Seat Color Black








MODEL Seat Height Overall Size

Weight Capacity Mesh Slip Cover Colors





Vision Mesh: 2701-Black, 2702-Charcoal, 2703-Royal Blue, 2705-Light Gray, 2706- Wine, 2707-Celery, 2708-Tangerine, 2709-Pink, 2710-Powder Blue, 2711-Buttercup Yellow Seat Color Black



MODEL Seat Height Overall Size Weight Capacity Fabric Colors

660 Value Series Executive Low Back Task Chair 670 Value Series Executive High Back Task Chair

Black Seat

18.50" - 22"	18" - 21.75"
36" - 39.75" H x 26.75" W x 27.50" D	42.50" - 46" H x 28.75" W x 32" D
250 lbs.	

Icon Fabric: 801-Gray, 802-Teal, 803-Wine, 804-Navy, 805-Black



Finishes below are for product on this page.

## AirFlo Series FABRIC







## **Vision MESH & FABRIC**



M13-Burgundy

# Product Specifications | Executive Seating



Seat Height Overall Size

Weight Capacity

680 Barrister Executive Recliner 19.75" - 23.25"

43.25" - 46.75" H x 28.75" W x 29.75" D 250 lbs.



700 Big & Tall Chair

19.25" - 22"

AA6=Arms









Seat Height Overall Size Weight Capacity

40" - 43" H x 29" W x 32" D 400 lbs.

Gala Fabric: 206-Black, 237-Navy, 238-Wine, 239-Gray **Fabric Colors** 

800-L Big & Tall Executive Leather Chair

MODEL 710 Big & Tall Executive High Back Chair









Seat Height Weight Capacity

Overall Size

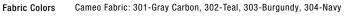
20" - 22.50" 18.50" - 21.25" 43.50" - 46" H x 29" W x 31" D 39.75" - 42.50" H x 29" W x 31.25" D

700-AA6 Big & Tall Chair with Arms

711 Big & Tall Executive Mid-Back Chair

40" - 43" H x 29" W x 32" D

19.25" - 22"









Overall Size Weight Capacity

Leather Color

42.75" - 46.50" H x 28.75" W x 33.75" D

400 lbs.

Black

19.50" - 23.25"



Finishes below are for product on this page.

## Gala FABRIC



#### Cameo FABRIC



## **Barrister VINYL**



LEATHER



Specifications

MODEL

202-DOLLY Dolly for Model 202

12.25" H x 24.75" W x 23.25" D Overall Size

Works with Model Metal Color

Black



300-DOLLY Dolly for Model 300 Series MODEL

47.50" H x 24.50" W x 29" D Overall Size

Works with Model **Metal Color** 

300-SV, 300-SV-VAM, 300-XL, 300-XL-VAM Silver-Vein



MODEL

305-14-DOLLY Dolly for Models 305-12, 305-14

Overall Size 20" H x 19" W x 20.50" D

Works with Model 305-12, 305-14 **Metal Color** 

305-DOLLY Dolly for Models 305, 305-16 & 306

21.50" H x 23" W x 24.50" D Overall Size

MODEL

Works with Model 305, 305-16, 306 **Metal Color** Silver





303-DOLLY Dolly for Model 303

59" H x 41" W x 41" D Overall Size

Works with Model

Metal Color



Overall Size

Works with Model Metal Color



13.50" H x 24.75" W x 30.50" D

310-F, 310-P, 310-VAM Black





MODEL

320-DOLLY Dolly for Model 320 Series

24.50" H x 18" W x 30" D Overall Size

320-F, 320-P, 320-VAM

Works with Model **Metal Color** 

140



MODEL Overall Size

325, 335

325/335-DOLLY Dolly for Models 325 & 335

13.50" H x 24.75" W x 30.50" D

Works with Model **Metal Color** 



# Product Specifications | Seating Accessories



300-BR Book Rack

Overall Size

MODEL

15" H x 10.50" W x 3.50" D

Works with Models **Metal Color** 

300-SV, 300-SV-VAM Silver-Vein



MODEL

Fabric Colors

Overall Size Works with Models

300-SV, 300-SV-VAM, 300-XL, 300-XL-VAM Icon Fabric: 801-Gray, 803-Wine, 804-Navy

10.25" H x 17.50" W x 8.50" D

Pinpoint Fabric: 3145-Navy Pinpoint, 3165-Burgundy Pinpoint

Frame Color Silver-vein



306-GB Ganging Bracket for Model 306

Overall Size

1.50" H x 3.50" W x 1" D

Works with Models **Plastic Color** 

Dark Gray



MODEL **GB** Ganging Bracket

Overall Size

Works with Models 403, 403-VAM, 405, 405-VAM,

407, 407-VAM, 409, 409-VAM, 503 Metal Color Black

1.125" H x 4" W x 1" D





A310N Arms for Model 310 Series

Overall Size

5.75" - 8.25" H x 3" W x 9.50" D

Works with Models Plastic Color 310-F, 310-P, 310-VAM

Black



AA-1 Adjustable Arms

Overall Size 5.75" - 8.25" H x 3" W x 9.50" D

MODEL

Works with Models

**Plastic Color** 

105, 118-2, 119-VAM, 150, 241, 241-VAM, 521-LX-AA

AA-6 Adjustable Arms for Model 700





AA-3 Adjustable Arms for Models 130, 326 & 336

Overall Size

5.75" - 8.25" H x 3" W x 9.50" D

Works with Models

Plastic Color

130, 326, 336 Black



MODEL Overall Size

Works with Model

**Plastic Color** 

11.50" H x 3.50" W x 9" D

700 Black



Finishes below are for product on this page

## Icon FABRIC











**Pinpoint FABRIC** 



# Product Specifications | Seating Accessories



404-CAS Set of 4 Casters for Model Series 404 & 408

Overall Height

Works with Models

404, 404-VAM, 408, 408-VAM Black Plastic Color



Works with Models **Plastic Color** 



305-CASTER Set of 4 Casters for Models 305 & 306

Overall Height

All 305's & 306 (Rico Series) Black



**HF-CASTER** Set of 5 Hard Floor Casters

Overall Size 2.75" H x 2.75" W x 2.75" D

Any 5-star base chair or stool with a Works with

maximum weight capacity of 250 lbs. (Not for use on Big & Tall Task Chairs)

Plastic Color



700-HF-CASTER Set of 5 Hard Floor Casters for Big & Tall Chairs

2.75" H x 2.75" W x 2.75" D Overall Size

Works with Models

Big & Tall Task Chairs: 247, 247-VAM, 700, 700-AA6, 710, 711, 800-L Black & Silver

DK-2 Drafting Kit

9" & 12"





**GLIDES** Set of 5 Glides for 5-Star Base Chairs MODEL

1.25" H x 2" W Overall Size

Any 5-star base chair or stool with a Works with

maximum weight capacity of 250 lbs.

(Not for use on Big & Tall chairs)

Plastic Color





Works with Models

MODEL

Diameter

Extensions

Metal Color

105, 118-2, 119-VAM, 122, 125, 130, 150, 200, 241, 241-VAM, 326, 336, 902, 902-VAM Black





MODEL

310-TABLET Tablet Arm for Model 310 Series

Overall Size Writing Surface

13.50" H x 14" W x 23" D 14" W x 21" L x 14.50" D Specify left or right when ordering

Works with Models Plastic Color Frame Color



Overall Size

412 Europa Back Cushion 11.50" H x 17.75" W x 1" D

**Fabric Colors** 

Black Fabric with: Blue Stripe, Green Stripe, Red Stripe, White Stripe



Finishes below are for product on this page.

Black

Chrome

## **Europa FABRIC**

142



# Product Specifications | Wire Shelving & Carts





\$367224 Complete 4-Shelf Unit (36" W x 24" D)

MODEL Overall Size

w/Casters

MODEL

MODEL

Overall Size

**Metal Colors** 

w/Casters

Overall Size

w/Casters

\$367218 Complete 4-Shelf Unit (36" W x 18" D)

72" H x 36" W x 18" D 72" H x 36" W x 24" D 76" H



76" H

**\$487218** Complete 4-Shelf Unit (48" W x 18" D)

**\$487224** Complete 4-Shelf Unit (48" W x 24" D) 72" H x 48" W x 18" D 72" H x 48" W x 24" D

**Metal Colors** Black, Silver



Black, Silver

LAN3618 LAN Station (36")

LAN4818 LAN Station (48") 72" H x 36" W x 18" D 72" H x 48" W x 18" D

76" H





	11/4
0	
9	

SHCART1836 Mobile Cart (18" x 36")

Overall Size	29.75" H x 36" W x 18" D	29.75" H x 48" W x 18" D	29.75" H x 60" W x 18" D
Handle Height	37.75"		
MODEL	SHCART2436 Mobile Cart (24" x 36")	SHCART2448 Mobile Cart (24" x 48")	SHCART2460 Mobile Cart (24" x 60")
Overall Size	29.75" H x 36" W x 24" D	29.75" H x 48" W x 24" D	29.75" H x 60" W x 24" D
Handle Height	37.75"		'

SHCART1848 Mobile Cart (18" x 48")

MODEL SHCART2472 Mobile Cart (24" x 72") 29.75" H x 72" W x 24" D

Overall Size Handle Height 37.75"

**Metal Color** Chrome-plated



SHCART1860 Mobile Cart (18" x 60")

# Elements In-Stock Textile Upgrade Program | Fabrics and Vinyls

Below are all the fabrics and vinyls available through the Elements In-Stock Textiles Upgrade Program. We have chosen textiles from 2 giants of the industry, CF Stinson and Momentum, and made them available on some of our best selling models. Next to each pattern is a list of models that can be purchased in that pattern and color. More information on the Elements Program and the individual patterns can be found at: <a href="http://ofminc.com/elements.asp">http://ofminc.com/elements.asp</a>



### Aspen—CF Stinson Vinyl





Raspberry

**Available on Models:** 247, 404, 404-C, 408, 408-C, 414

## Capreni — CF Stinson Vinyl





Slate


**Available on Model:** 910

## Chauncey—CF Stinson Fabric



Available on Models: 125, 125-DK

## Duo-Momentum Fabric



**Available on Models:** 404, 404-C, 408, 408-C, 414

## Idiom—Momentum Fabric



Available on Models:

323, 323T, 324, 324T, 325, 326, 326-AA3, 326-DK, 326-AA3-DK, 328, 333, 333T, 334, 334T, 335, 336, 336-AA3, 336-DK, 336-AA3-DK, 338

## Interplay—CF Stinson Fabric



#### Available on Models:

323, 323T, 324, 324T, 325, 326, 326-AA3, 326-DK, 326-AA3-DK, 328, 333, 333T, 334, 334T, 335, 336, 336-AA3, 336-DK, 336-AA3-DK, 338


## Mime-Momentum Fabric



#### **Available on Models:**

125, 125-DK, 404, 404-C, 408, 408-C, 414

## Olympus—CF Stinson Vinyl







#### Available on Models:

241, 241-AA, 241-DK, 241-AA-DK, 323, 323T, 324, 324T, 325, 326, 326-AA3, 326-DK, 326-AA3-DK, 328, 333, 333T, 334, 334T, 335, 336, 336-AA3, 336-DK, 336-AA3-DK, 338, 902, 902-DK

### Sunburst—CF Stinson Fabric—Crypton®







Available on Models:

247, 404, 404-C, 408, 408-C, 414

## Tessuto-CF Stinson Vinyl



#### Available on Models:

323, 323T, 324, 324T, 325, 326, 326-AA3, 326-DK, 326-AA3-DK, 328, 333, 333T, 334, 334T, 335, 336, 336-AA3, 336-DK, 336-AA3-DK, 338

## Tweed—Momentum Fabric—Crypton®



## Available on Models:

241. 241-AA. 241-DK. 241-AA-DK


## Vario - Momentum Fabric



# Available on Models:

404, 404-C, 408, 408-C, 414

## Ybor—CF Stinson Vinyl



## Available on Models:

247, 404, 404-C, 408, 408-C, 414, 902, 902-DK



OFM, Inc. hereby warrants that the products distributed by it shall be free of all defects in original material and workmanship for the life of the product under normal use.

#### **Exclusions to the Warranty are as follows:**

- Normal wear and tear, which are to be expected over the course of ownership
- Damage resulting from shipment, which will be handled under separate terms
- Damage resulting from storage, alteration, unauthorized repair, infestation, misuse, abuse, accident, acts of God, natural causes, and/or exceeding listed capacities
- Products used for rental purposes
- Failure to provide reasonable and necessary maintenance (as prescribed in the product instructions)

#### Seating:

All seating is covered under warranty for the life of the product under normal use. Limitations involving materials and components are:

- 2 years all fabric and upholstery materials
- 7 years gas lifts

Normal Commercial Usage for Seating is defined as 8 hours a day, 5 days a week with a weight capacity not to exceed 250 lbs.

The models listed below are rated for a 400 lb. & 500 lb. weight capacity and are warranted under the standard Normal Commercial Usage for Seating:

400 lbs.

500 lbs.

• Model 700

Model 300-XL

 Model 711 Model 407 & 407-VAM Model 409 & 407-VAM Model 710

Model 800-L

 Model 821 Model 822

OFM, Inc. offers many models covered under warranty for a 24-Hour a day, 7 days a week usage. All standard seating limitations listed above still apply to this category of seating.

The models listed below are rated for a 250 lb. & 400 lb. weight capacity with 24-Hour a day use:

250 lbs.

400 lbs.

 Model 241 (All) Model 247

Model 242

Model 247-VAM

#### **Tables and Desks:**

All tables and desks are covered under OFM, Inc.'s Limited Lifetime Warranty. Limitations involving materials and components are as follows:

• 10 years frames • 5 years tops

#### Pedestals:

All pedestals are covered under OFM, Inc.'s Limited Lifetime Warranty. Limitations involving materials and components are as follows:

• 10 years full suspension glides

#### **RiZe Panel System:**

All panels and corner posts are covered under OFM, Inc.'s Limited Lifetime Warranty, Limitations involving materials and components

- 10 years frames and frame welds
- 5 years vinyl and fabric panels under normal use

### X5 and X5 Lite Shelving System:

Normal usage for all X5 and X5 Lite Shelving Systems is defined as not over-exceeding the weight capacity per shelf (X5: 800 lbs. per shelf, X5 Lite: 300 lbs. per shelf, evenly distributed) along with using the system on no or low pile carpet to prevent any unbalanced track issues.

All X5 and X5 Lite components are covered under OFM, Inc.'s Limited Lifetime Warranty under normal use as defined above.

#### **TERMS AND CONDITIONS**

#### **Ordering Information:**

All orders MUST be in writing. Please fax orders to 919-362-4765, email to sales@ofminc.com or contact us to set up EDI transmission. Purchase orders must include model numbers, color, quantity, accessories and any special instructions. Purchaser assumes responsibility to supply correct information when placing order. Prices and specifications subject to change.

Refer to www.ofminc.com for the most up-to-date information.

#### **Shipping & Handling:**

OFM, Inc. will initiate all prepaid freight claims. Any visual shortages or damages MUST be noted in writing at TIME OF DELIVERY on bill of lading. LTL carriers will not accept verbal information that differs from signed bill of lading. Damages must be filed within 10 days of receipt of goods and shortages must be noted immediately upon receipt. We cannot accept damage reports after this time. All orders shipped to APO/FPO locations will incur an additional \$15 per carton handling charge.

## **Payment Terms:**

OFM, Inc. relies on D&B for credit worthiness of new and established accounts for open credit terms. Open terms are 1%, 10 net 30 from date of invoice. If open account is not established, credit card or check will be accepted in advance.

### **Returns Policy:**

Returns are accepted at our North Carolina warehouse ONLY. All returns must be shipped prepaid and be made within 60 days of purchase. Collect shipments will be refused and returned. To return a product, a Return Authorization form can be downloaded from our company web site, www.ofminc.com/orderinginfo.asp#returns or call 800-520-7471 and request a Return Authorization form. You will also be issued a Return Authorization number. This number will ALWAYS have the prefix "CQ". Merchandise returned without the CQ number will be refused by OFM. Return Authorization numbers are only valid for 30 days. OFM reserves the right to inspect all returns and determine applicable restocking and/or reboxing fees. A missing item or damaged product fee may be assessed if a returned product is missing the original box, packaging materials, contents, accessories, assembly instructions or is not in "like new" condition. A minimum fee of 25% will apply for re-boxing only. All warranty parts are available for replacement at NO charge and are shipped via UPS ground service. If upgraded service is required, the customer will be billed the difference in freight. Our freight carriers, including UPS, reserve the right to institute fuel surcharges on some or all shipments, without prior notice.



161 Tradition Trail, Holly Springs, NC 27540 Tel: (800) 520-7471 • Tel: (919) 303-6389 Fax: (919) 362-4765 • www.ofminc.com

## Product Index by Model Number

1002	1000	٠		
1004	1002	46	-47, 1	
1005	1003	46	-4 <u>7,</u> 1	
1006	1004	46	-4/, I	
1007	1006	.40	-4/, I	
105-AA	1005	.48	-49, I	
105-AA	1007	.48	-49, I	
105-DK. 68, 125 118-2. 69, 125 118-2-AA. 69, 125 118-2-AA. 69, 125 118-2-DK. 69, 125 118-2-DK. 69, 125 119-VAM. 70, 13 119-VAM. 71, 125 122-DK. 71, 126 125- 32, 71, 130 125-DK. 71, 131 130- 70, 131 130-AA3. 70, 131 130-AA3. 70, 131 130-AA3. 70, 131 150-AA. 73, 131 150-DK. 73, 131 150-AA. 73, 132 202- 65, 125 202-DOLLY. 144 211 44-45, 122 212 44-45, 122 212 44-45, 122 212 44-45, 122 2141 72, 131 241-VAM. 74, 131 241-VAM.				
105-DK	105 AA DV	•••••	.00, I	
118-2-AA	105-AA-DK	•••••	.00, I	
118-2-AA-DK				
118-2-DK 69, 125 119-VAM 69, 125 119-VAM-AA 36-37, 69, 125 119-VAM-DK 69, 125 119-VAM-DK 69, 125 119-VAM-DK 69, 125 122-DK 71, 125 122-DK 71, 130 125-DK 71, 131 130-AA3 70, 133 130-AA3 70, 133 130-AA3 70, 133 130-AA3 70, 133 130-DK 70, 133 150-AA 73, 133 150-AA DK 73, 133 150-AA DK 73, 133 150-AA DK 73, 133 150-DK 73, 133 120-DK 73, 133 120-DK 73, 133 120-DK 73, 133 1202 65, 125 202-DOLLY 144 211 44-45, 122 211 44-45, 122 212 44-45, 122 211 74-AA-DK 72, 13 241-AA 72, 13 241-AA 72, 13 241-VAM 74, 12, 13 241-VAM 75, 12, 13 241-VAM 76, 12, 13 241-VAM 76, 12, 13 241-VAM 77, 13 241-VAM 78, 13, 13 241-VAM 78, 13, 13 241-VAM 79, 13 241-VAM 61, 125 300-XL 77, 13 341-VAM 64, 14 310-FA 64, 14 310-F	110 2 44	•••••	.09, 1	
118-2-DK 69, 125 119-VAM 69, 125 119-VAM-AA 36-37, 69, 125 119-VAM-DK 69, 125 119-VAM-DK 69, 125 119-VAM-DK 69, 125 122-DK 71, 125 122-DK 71, 130 125-DK 71, 131 130-AA3 70, 133 130-AA3 70, 133 130-AA3 70, 133 130-AA3 70, 133 130-DK 70, 133 150-AA 73, 133 150-AA DK 73, 133 150-AA DK 73, 133 150-AA DK 73, 133 150-DK 73, 133 120-DK 73, 133 120-DK 73, 133 120-DK 73, 133 1202 65, 125 202-DOLLY 144 211 44-45, 122 211 44-45, 122 212 44-45, 122 211 74-AA-DK 72, 13 241-AA 72, 13 241-AA 72, 13 241-VAM 74, 12, 13 241-VAM 75, 12, 13 241-VAM 76, 12, 13 241-VAM 76, 12, 13 241-VAM 77, 13 241-VAM 78, 13, 13 241-VAM 78, 13, 13 241-VAM 79, 13 241-VAM 61, 125 300-XL 77, 13 341-VAM 64, 14 310-FA 64, 14 310-F	110 2 AA DV	•••••	.09, 1	
119-VAM	110 - Z - AA - UN	•••••	.09, I	
119-VAM-DK 69, 128 122-DK 71, 128 122-DK 77, 128 125-DK 71, 130 125-DK 71, 131 130-AA3 70, 131 130-AA3 70, 131 130-AA3-DK 70, 131 130-DK 70, 131 130-DK 70, 131 150-AA DK 70, 131 150-AA DK 73, 131 150-AA DK 73, 131 150-AA DK 73, 132 200 18, 73, 132 200 18, 73, 132 200-DK 73, 134 202 65, 128 202-DOLLY 140 211 44-45, 122 211 44-45, 122 211 44-45, 122 212 44-46, 122 211 44-45, 122 212 44-45, 122 241 72, 13 241-AA 72, 13 241-AA 72, 13 241-VAM 73, 13 241-VAM 74, 13 241-VAM 74, 13 241-VAM 74, 13 241-VAM 74, 13 241-VAM 75, 13 341-VAM 75, 13 341-VAM 75, 13 341-VAM 75, 13 352-VAM 64, 14 310-FA 64, 1	110-Z-DR	•••••	.09, I	
119-VAM-DK 69, 128 122-DK 71, 128 122-DK 77, 128 125-DK 71, 130 125-DK 71, 131 130-AA3 70, 131 130-AA3 70, 131 130-AA3-DK 70, 131 130-DK 70, 131 130-DK 70, 131 150-AA DK 70, 131 150-AA DK 73, 131 150-AA DK 73, 131 150-AA DK 73, 132 200 18, 73, 132 200 18, 73, 132 200-DK 73, 134 202 65, 128 202-DOLLY 140 211 44-45, 122 211 44-45, 122 211 44-45, 122 212 44-46, 122 211 44-45, 122 212 44-45, 122 241 72, 13 241-AA 72, 13 241-AA 72, 13 241-VAM 73, 13 241-VAM 74, 13 241-VAM 74, 13 241-VAM 74, 13 241-VAM 74, 13 241-VAM 75, 13 341-VAM 75, 13 341-VAM 75, 13 341-VAM 75, 13 352-VAM 64, 14 310-FA 64, 1	110-VAM-AA 26-	27	.09, I	
119-VAM-DK 69, 128 122-DK 71, 128 122-DK 77, 128 125-DK 71, 130 125-DK 71, 131 130-AA3 70, 131 130-AA3 70, 131 130-AA3-DK 70, 131 130-DK 70, 131 130-DK 70, 131 150-AA DK 70, 131 150-AA DK 73, 131 150-AA DK 73, 131 150-AA DK 73, 132 200 18, 73, 132 200 18, 73, 132 200-DK 73, 134 202 65, 128 202-DOLLY 140 211 44-45, 122 211 44-45, 122 211 44-45, 122 212 44-46, 122 211 44-45, 122 212 44-45, 122 241 72, 13 241-AA 72, 13 241-AA 72, 13 241-VAM 73, 13 241-VAM 74, 13 241-VAM 74, 13 241-VAM 74, 13 241-VAM 74, 13 241-VAM 75, 13 341-VAM 75, 13 341-VAM 75, 13 341-VAM 75, 13 352-VAM 64, 14 310-FA 64, 1	110-VAM-AA	υ,	60 1	
122	110-VAM-AK-DK	•••••	60 1	
122-DK. 71, 125 125- 32, 71, 130 125-DK. 71, 131 130	100	•••••	71 1	
125	122	•••••	71 1	
125-DK	125	32	71, 1	
130	125_DK	JZ,	71, 1	
130-AA3	130	•••••	70 1	
130-AA3-DK	130-ΔΔ3	•••••	70, 1	
130-DK	130-AA3-DK	•••••	70, 1	
150	130-DK	•••••	70, 1	30
150-AA. 73, 13( 150-AA. 73, 13( 150-AA-DK 73, 13( 150-DK 73, 13( 200 18, 73, 13( 200 18, 73, 13( 202 65, 12( 202-DOLLY 14( 211 44-45, 12( 211T 44-45, 12( 212T 44-45, 12( 212T 44-45, 12( 212T 44-45, 12( 241 72, 13( 241-AA. 72, 13( 241-AA. 72, 13( 241-VAM. 72, 13				
150-DA-DK	150-AA	•••••	73 1	
150-DK	150-AA-DK		.73 1	
200	150-DK		.73 1	
200-DK 73, 13 202 65, 12: 202-DOLLY 144 211 44-45, 12: 211T 44-45, 12: 212T 44-45, 12: 212T 44-45, 12: 241 72, 13: 241-AA 72, 13: 241-DK 72, 13: 241-VAM 74A 72, 13: 241-VAM 74A 72, 13: 241-VAM 75, 13: 241-VAM 76, 12: 300-SV-VAM 61, 12: 300-SV-VAM 61, 12: 300-SV-VAM 61, 12: 300-XL 61, 12: 300-XL 61, 12: 303 60, 12: 303-DOLLY 60, 14: 305-DOLLY 60, 14: 305-12 62-63, 12: 305-14 62-63, 12: 305-14 62-63, 12: 305-14 62-63, 12: 305-16 62-63, 12: 305-16 62-63, 12: 305-16 62-63, 12: 305-17 63-68-68, 12: 305-18-69-69-69-69-69-69-69-69-69-69-69-69-69-	200	18	73 1	
202 65, 125 202-DOLLY 14 201 44-45, 122 211T 44-45, 122 212 44-45, 122 212T 44-45, 122 241 72, 13 241-AA DK 72, 13 241-DK 72, 13 241-DK 72, 13 241-VAM 72, 13 241-VAM 72, 13 241-VAM 72, 13 241-VAM 72, 13 241-VAM-AA-DK 72, 13 241-VAM-DK 72, 13 241-VAM-OB 72, 13 241-VAM-OB 72, 13 241-VAM 61, 12 247 84, 13 300-DOLLY 14 300-SV 161, 122 300-SV-VAM 61, 122 300-XL 61, 122 300-XL 61, 122 300-XL 61, 122 303-DOLLY 60, 14 305-16 62-63, 126 305-16 62-63	200-DK	,	.73 1	
202-DOLLY				
211	202-DOLLY		1	
211T	211	44	45 1	
212	211T	.44	-45. 1	
212T	212	44	-45. 1	22
241	212T	44	-45. 1	
241-AA 72, 13 241-AA-DK 72, 13 241-VK 72, 13 241-VAM 72, 13 241-VAM 72, 13 241-VAM-AA 72, 13 241-VAM-AA-DK 72, 13 241-VAM-AA-DK 72, 13 241-VAM-DK 72, 13 241-VAM-DK 72, 13 247 84, 13 247-VAM 26, 57, 84, 13 300-DOLLY 14 300-SV 61, 12 300-SV-VAM 61, 12 300-XL 61, 12 300-XL 61, 12 303-DOLLY 60, 14 305-DOLLY 60, 14 305-DOLLY 60, 14 305-12 62-63, 12 305-16 62-63, 12 305-18 63, 12 305-18 6	241		.72. 1	
241-AA-DK 72, 13 241-DK 72, 13 241-VAM 72, 13 241-VAM-AA 72, 13 241-VAM-AA 72, 13 241-VAM-AA-DK 72, 13 241-VAM-DK 72, 13 241-VAM-DK 72, 13 241-VAM-DK 72, 13 241-VAM-DK 72, 13 247-VAM 84, 13 247-VAM 86, 12 300-SU 61, 12 300-SV 61, 12 300-XL 61, 12 300-XL 61, 12 300-XL 61, 12 300-XL 61, 12 303-DOLLY 60, 14 305- 28, 32, 62-63, 12 303-DOLLY 60, 14 305-12 62-63, 12 305-14 62-63, 12 305-14 62-63, 12 305-15 63, 14 305-DOLLY 64, 14 305-DOLLY 63, 14 305-DOLLY 63, 14 305-DOLLY 64, 14 305-DOLLY 64, 14 310-FA 64, 14 310-FA 64, 14 310-FA 64, 14 310-PA 64, 14 320-P 65, 14 320-	241-AA		.72. 1	31
241-DK. 72, 13 241-VAM 72, 13 241-VAM 74A 72, 13 241-VAM-AA 72, 13 241-VAM-DK 72, 13 241-VAM-DK 72, 13 247-WAM 26, 57, 84, 13 300-DOLLY 14 300-SV 61, 12 300-SV-VAM 61, 12 300-XL 61, 12 300-XL-VAM 61, 12 303-DOLLY 60, 14 305-12 62-63, 12 305-14 62-63, 12 305-14 62-63, 12 305-15 63, 14 305-DOLLY 64, 14 310-F 64, 14 310-F 64, 14 310-P 65, 14 320-DOLLY 14 320-F 65, 14 320-DOLLY 14 320-F 65, 14 320-VAM 66, 14 320-P 65, 14 320-VAM 66, 14 320-P 65, 14 320-VAM 65, 14 320-P 65, 14 320-VAM 65, 14 320-P 65, 14 320-VAM 65, 14 320-P 65, 14 320-P 65, 14 320-VAM 65, 14 320-P	241-AA-DK		.72. 1	31
241-VAM 72, 13 241-VAM-AA 72, 13 241-VAM-AA 72, 13 241-VAM-AA-DK 72, 13 241-VAM-DK 72, 13 247-VAM 26, 57, 84, 13 247-VAM 26, 57, 84, 13 300-DOLLY 14 300-SV 61, 12 300-SV-VAM 61, 12 300-XL 61, 12 303 60, 12 303-DOLLY 60, 14 305-12 62-63, 12 305-14 62-63, 12 305-14 62-63, 12 305-14 62-63, 12 305-14 62-63, 12 305-16 62-63, 12 305-16 63-64, 12 305-16 63, 14 305-DOLLY 63, 14 305-14-DOLLY 64, 14 305-14-DOLLY 14 306 30-32, 62-63, 12 305-14 63, 14 305-14-DOLLY 63, 14 305-14-DOLLY 64, 14 305-14-DOLLY 14 306 30-32, 62-63, 12 306-GB 63, 14 310-P 64, 14 310-F 64, 14 310-F 64, 14 310-F 64, 14 310-P 65, 14 310-P 64, 14 310-P 65, 14 320-P 65, 14 320-P 65, 14 320-P 65, 14 320-P 65, 14 321-Y-78, 13 325-335-DOLLY 14 326-AA3 77-78, 13 326-AA3 77-78, 13 338-AA3-DK 77-78, 13 336-AA3-DK 77-78, 13	241-DK		.72. 1	
241-VAM-AA 72, 13 241-VAM-AA-DK 72, 13 241-VAM-DK 72, 13 247 84, 13 247-VAM 26, 57, 84, 13 300-DOLLY 140 300-SV 61, 12 300-SV-VAM 61, 12 300-XL 61, 12 303-DOLLY 60, 14 303-DOLLY 60, 14 305-28, 32, 62-63, 12 305-16 62-63, 12 305-12 62-63, 12 305-14 62-63, 12 305-16 62-63, 12 305-12 62-63 305-12 62	241-VAM		.72. 1	
241-VAM-AA-DK 72, 13 241-VAM-DK 72, 13 247-VAM 84, 13 300-DOLLY 14 300-SV 61, 12 300-XL 61, 12 300-XL 61, 12 300-XL 61, 12 300-XL 70AM 61, 12 303 60, 12 303 DOLLY 60, 14 305 28, 32, 62-63, 12 305-12 62-63, 12 305-12 62-63, 12 305-14 62-63, 12 305-14 62-63, 12 305-16 62-63, 12 305-16 63-63, 12 305-16 64-63, 12 305-16 64-63, 12 305-16 64-63, 12 305-16 64-63, 12 305-16 64-63, 12 305-16 64-63, 12 305-16 65-63, 12 305-16 64-63, 12 305-16 70-70-70-70-70-70-70-70-70-70-70-70-70-7	241-VAM-AA		.72. 1	
241-VAM-DK 72, 13 247 84, 13 247-VAM 26, 57, 84, 13 300-DOLLY 144 300-SV 61, 12 300-SV-VAM 61, 12 300-XL 61, 12 300-XL-VAM 61, 12 303 60, 12 303-DOLLY 60, 14 305-DOLLY 60, 14 305-12 62-63, 12 305-14 62-63, 12 305-14 62-63, 12 305-14 62-63, 12 305-14 62-63, 12 305-14 62-63, 12 305-14 63-63, 14 305-14-DOLLY 63, 14 305-DOLLY 63, 14 305-DOLLY 63, 14 305-DOLLY 64, 14 305-MOLLY 64, 14 306-GB 30-32, 62-63, 12 306-GB 30-32, 62-63, 12 306-GB 41, 10 306-GB 41, 14 310-PA 64, 14 320-DOLLY 14 320-P 65, 12 320-P 65	241-VAM-AA-DK		72 1	31
247 84, 13 247-VAM 26, 57, 84, 13 300-DOLLY 14 300-SV 61, 12 300-SV-VAM 61, 12: 300-XL 61, 12: 303 60, 12: 303 60, 12: 303 60, 12: 303 60, 12: 303 60, 12: 303 10LLY 60, 14 305 28, 32, 62-63, 12: 305-12 62-63, 12: 305-14 62-63, 12: 305-14 62-63, 12: 305-14 62-63, 12: 305-16 62-63, 12: 305-16 62-63, 12: 305-16 62-63, 12: 305-16 62-63, 12: 310-DOLLY 63, 14: 310-DOLLY 63, 14: 310-DOLLY 64, 14: 310-F 64, 14: 310-F 64, 14: 310-P 65, 14: 320-P 65, 14: 321-P 65, 14: 322-P 65, 14: 323-P 77-78, 13: 326-AA3 77-78, 13: 326-AA3 77-78, 13: 336-AA3 77-78, 13:	241-VAM-DK		.72, 1	
247-VAM	247		.84. 1	
300-DOLLY 14 300-SV 61, 12: 300-SV-VAM 61, 12: 300-XL 61, 12: 300-XL 61, 12: 300-XL-VAM 61, 12: 303-SOLLY 60, 12: 303-DOLLY 60, 14: 305-28, 32, 62-63, 12: 305-12 62-63, 12: 305-14 62-63, 12: 305-16 62-63, 12: 305-16 305-DOLLY 63, 14: 305-DOLLY 63, 14: 305-DOLLY 63, 14: 305-DOLLY 63, 14: 305-DOLLY 64, 14: 310-P 64, 14: 310-F 64, 14: 310-P 65, 14: 320-DOLLY 14: 320-F 65, 14: 320-VAM 66, 14: 320-F 65, 14: 320-VAM 65, 14: 320-VAM 65, 14: 320-P 65, 14: 320-VAM 65, 14: 320-P 77-78, 13: 326-AA3 77-78, 13: 326-AA3 77-78, 13: 326-AA3 77-78, 13: 333-AA3-DK 77-78, 13: 336-AA3-DK 77-78, 13:	247-VAM 26	57	84 1	31
300-XL - 61, 12: 303 - 62-63, 303 - 60, 12: 303 - 60, 12: 303 - 60, 12: 303 - 60, 12: 303 - 60, 12: 305 - 62-63, 12: 305 - 12 - 62-63, 12: 305 - 14 - 62-63, 12: 305 - 16 - 62-63, 12: 305 - 16 - 62-63, 12: 305 - 16 - 62-63, 12: 305 - 16 - 62-63, 12: 305 - 16 - 62-63, 12: 305 - 16 - 62-63, 12: 305 - 16 - 63, 14: 305 - 10 - 10 - 11 - 10 - 10 - 10 - 10 -	300-DOLLY		1	
300-XL - 61, 12: 303 - 62-63, 303 - 60, 12: 303 - 60, 12: 303 - 60, 12: 303 - 60, 12: 303 - 60, 12: 305 - 62-63, 12: 305 - 12 - 62-63, 12: 305 - 14 - 62-63, 12: 305 - 16 - 62-63, 12: 305 - 16 - 62-63, 12: 305 - 16 - 62-63, 12: 305 - 16 - 62-63, 12: 305 - 16 - 62-63, 12: 305 - 16 - 62-63, 12: 305 - 16 - 63, 14: 305 - 10 - 10 - 11 - 10 - 10 - 10 - 10 -	300-SV		.61. 1	25
300-XL - 61, 12: 303 - 62-63, 303 - 60, 12: 303 - 60, 12: 303 - 60, 12: 303 - 60, 12: 303 - 60, 12: 305 - 62-63, 12: 305 - 12 - 62-63, 12: 305 - 14 - 62-63, 12: 305 - 16 - 62-63, 12: 305 - 16 - 62-63, 12: 305 - 16 - 62-63, 12: 305 - 16 - 62-63, 12: 305 - 16 - 62-63, 12: 305 - 16 - 62-63, 12: 305 - 16 - 63, 14: 305 - 10 - 10 - 11 - 10 - 10 - 10 - 10 -	300-SV-VAM		.61. 1	25
303 60, 124 303-DOLLY 60, 144 305-12 62-63, 122 305-14 62-63, 123 305-16 62-63, 124 305-16 63, 124 305-10-16 63, 124 305-10-16 305-CASTER 63, 124 305-10-16 305-CASTER 63, 124 305-DOLLY 63, 144 305-DOLLY 63, 144 305-14-DOLLY 64, 144 306 6B 30-32, 62-63, 126 306-GB 63, 144 310-PA 64, 144 320-DOLLY 14 320-P 65, 144 320-DOLLY 14 320-P 65, 144 320-P 65, 144 320-P 65, 144 320-P 65, 144 323 & 323T 24-25, 74-75, 13 326-AA3 77-78, 13 326-AA3 77-78, 13 326-AA3 77-78, 13 334 & 334T 74-75, 13 336-AA3 77-78, 13 336-AA3 77-78, 13 336-AA3 77-78, 13 336-AA3 77-78, 13 336-AA3-DK 77-78, 13	300-XL		.61, 1	25
303 60, 124 303-DOLLY 60, 144 305-12 62-63, 122 305-14 62-63, 123 305-16 62-63, 124 305-16 63, 124 305-10-16 63, 124 305-10-16 305-CASTER 63, 124 305-10-16 305-CASTER 63, 124 305-DOLLY 63, 144 305-DOLLY 63, 144 305-14-DOLLY 64, 144 306 6B 30-32, 62-63, 126 306-GB 63, 144 310-PA 64, 144 320-DOLLY 14 320-P 65, 144 320-DOLLY 14 320-P 65, 144 320-P 65, 144 320-P 65, 144 320-P 65, 144 323 & 323T 24-25, 74-75, 13 326-AA3 77-78, 13 326-AA3 77-78, 13 326-AA3 77-78, 13 334 & 334T 74-75, 13 336-AA3 77-78, 13 336-AA3 77-78, 13 336-AA3 77-78, 13 336-AA3 77-78, 13 336-AA3-DK 77-78, 13	300-XL-VAM		.61, 1	25
303-DOLLY 60, 144 305 28, 32, 62-63, 126 305-12 62-63, 126 305-14 62-63, 126 305-16 62-63, 126 305-16 62-63, 126 305-16 63, 126 305-DOLLY 63, 146 305-DOLLY 63, 147 305-14-DOLLY 140 306-14-DOLLY 64, 147 310-FA 64, 147 310-FA 64, 147 310-FA 64, 147 310-PA 65, 147 310-PA 65, 147 320-P 65, 147 323 & 323T 24-25, 74-75, 137 324 & 324T 74-75, 137 325-335-DOLLY 147 326-DK 77-78, 137 326-DK 77-78, 137 328 23, 77-78, 137 328 23, 77-78, 137 328 23, 77-78, 137 328 23, 77-78, 137 338 333T 24-25, 74-75, 137 336 AA3 77-78, 137 336-AA3 77-78, 137 336-AA3 77-78, 137 336-AA3-DK 77-78, 137	303		6N 1	25
305-12 62-63, 12t 305-13 12t 305-14 62-63, 12t 305-16 62-63, 12t 305-16 62-63, 12t 305-D0LLY 63, 14t 305-D0LLY 63, 14t 305-D0LLY 64, 14t 306-6B 63, 14t 310-D0LLY 64, 14t 310-F 64, 14t 310-P 64, 14t 310-P 64, 14t 310-P 64, 14t 310-P 64, 14t 310-VAM 64, 14t 310-VAM 64, 14t 310-VAM 64, 14t 310-VAM 65, 14t 320-VAM 65, 14t 320-VAM 65, 14t 320-VAM 65, 14t 320-F 65, 14t 320-VAM	303-D0LLY		.60, 1	40
305-12 62-63, 12t 305-13 12t 305-14 62-63, 12t 305-16 62-63, 12t 305-16 62-63, 12t 305-D0LLY 63, 14t 305-D0LLY 63, 14t 305-D0LLY 64, 14t 306-6B 63, 14t 310-D0LLY 64, 14t 310-F 64, 14t 310-P 64, 14t 310-P 64, 14t 310-P 64, 14t 310-P 64, 14t 310-VAM 64, 14t 310-VAM 64, 14t 310-VAM 64, 14t 310-VAM 65, 14t 320-VAM 65, 14t 320-VAM 65, 14t 320-VAM 65, 14t 320-F 65, 14t 320-VAM	305 28, 32,	62	-63, 1	
305-14	305-12	.62	-63, 1	26
305-CASTER 63, 142 305-DOLLY 63, 143 305-DOLLY 63, 144 306-DOLLY 64, 144 310-DOLLY 64, 144 310-F 64, 144 310-P 64, 144 320-DOLLY 146 320-DOLLY 146 320-DOLLY 156, 146 320-VAM 65, 146 320-VAM 65, 146 320-VAM 75, 77-78, 132 324 & 324T 74-75, 133 326-AA3 77-78, 133 326-AA3 77-78, 133 334 & 333T 24-25, 74-75, 133 334 & 334T 74-75, 133 335 23, 77-78, 133 336 77-78, 133 336 77-78, 133 336-AA3 77-78, 133 336-AA3-DK 77-78, 133	305-14	.62	-63, 1	26
305-10LLY 63, 14( 305-14-D0LLY 14( 306-GB 30-32, 62-63, 12( 306-GB 63, 14' 310-D0LLY 64, 14( 310-F 64, 14( 310-P 64, 14( 310-P 64, 14( 310-PA 64, 14( 310-VAM 64, 14( 310-VAM 64, 14( 320-D0LLY 14( 320-D0LLY 15( 320-VAM 65, 14( 320-VAM 65, 14( 320-VAM 65, 14( 320-VAM 75, 77-78, 13( 324 & 324T 74-75, 13( 325-335-D0LLY 14( 326-AA3 77-78, 13( 326-AA3 77-78, 13( 333 & 333T 24-25, 74-75, 13( 334 & 334T 74-75, 13( 335 335 23, 77-78, 13( 336-AA3 77-78, 13	305-16	.62	-63, 1	26
305-10LLY 63, 14( 305-14-D0LLY 14( 306-GB 30-32, 62-63, 12( 306-GB 63, 14' 310-D0LLY 64, 14( 310-F 64, 14( 310-P 64, 14( 310-P 64, 14( 310-PA 64, 14( 310-VAM 64, 14( 310-VAM 64, 14( 320-D0LLY 14( 320-D0LLY 15( 320-VAM 65, 14( 320-VAM 65, 14( 320-VAM 65, 14( 320-VAM 75, 77-78, 13( 324 & 324T 74-75, 13( 325-335-D0LLY 14( 326-AA3 77-78, 13( 326-AA3 77-78, 13( 333 & 333T 24-25, 74-75, 13( 334 & 334T 74-75, 13( 335 335 23, 77-78, 13( 336-AA3 77-78, 13	305-CASTER		.63, 1	
306-GB 63, 14 310-DOLLY 64, 14( 310-F 64, 14( 310-FA 64, 14( 310-P 64, 14( 310-PA 64, 14( 310-VAM 64, 14( 310-VAM-A 64, 14( 310-VAM-A 64, 14( 320-DOLLY 14( 320-F 65, 14( 320-F 65, 14( 320-VAM 65, 14( 320-VAM 65, 14( 321-VAM 65, 14( 3220-VAM 65, 14( 323-X-323-X-74-75, 13( 324-X-323-X-74-75, 13( 325-X-73-78, 13( 326-AA3 77-78, 13( 326-AA3 77-78, 13( 326-AA3-DK 75, 77-78, 13( 333-X-325-X-75, 13( 333-X-325-X-75, 13( 333-X-325-X-75, 13( 333-X-75, 13(	305-DOLLY		.63, 1	40
306-GB 63, 14 310-DOLLY 64, 14( 310-F 64, 14( 310-FA 64, 14( 310-P 64, 14( 310-PA 64, 14( 310-VAM 64, 14( 310-VAM-A 64, 14( 310-VAM-A 64, 14( 320-DOLLY 14( 320-F 65, 14( 320-F 65, 14( 320-VAM 65, 14( 320-VAM 65, 14( 323-X-323T 24-25, 74-75, 13( 324-X-323T 17, 20, 75, 77-78, 13( 325/335-DOLLY 14( 326-AA3 77-78, 13( 326-AA3 77-78, 13( 326-AA3 77-78, 13( 326-AA3-DK 75, 77-78, 13( 333-X-324-X-325, 13( 333-X-325,	305-14-DOLLY		1	
306-GB 63, 14 310-DOLLY 64, 14( 310-F 64, 14( 310-FA 64, 14( 310-P 64, 14( 310-PA 64, 14( 310-VAM 64, 14( 310-VAM-A 64, 14( 310-VAM-A 64, 14( 320-DOLLY 14( 320-F 65, 14( 320-F 65, 14( 320-VAM 65, 14( 320-VAM 65, 14( 323-X-323T 24-25, 74-75, 13( 324-X-323T 17, 20, 75, 77-78, 13( 325/335-DOLLY 14( 326-AA3 77-78, 13( 326-AA3 77-78, 13( 326-AA3 77-78, 13( 326-AA3-DK 75, 77-78, 13( 333-X-324-X-325, 13( 333-X-325,	306 30-32,	62	-63, 1	
310-DOLLY 64, 14( 310-F 64, 14( 310-F 64, 14( 310-P 64, 14( 310-P 64, 14( 310-P 64, 14( 310-VAM 64, 14( 310-VAM 64, 14( 320-DOLLY 14( 320-DOLLY 65, 14( 320-P 65, 14( 320-VAM 65, 14( 320-VAM 65, 14( 320-VAM 65, 14( 323 & 323T 24-25, 74-75, 13( 324 & 324T 74-75, 13( 325 37-78, 13( 326-AA3 77-78, 13( 326-AA3-DK 75, 77-78, 13( 333 & 333T 24-25, 74-75, 13( 334 & 334T 74-75, 13( 336 77-78, 13( 336-AA3 77-78, 13( 336-AA3-DK 77-78, 13( 336-AA	306-GB		.63. 1	
310-F. 64, 14( 310-FA. 64, 14( 310-PA. 64, 14( 310-PA. 64, 14( 310-VAM. 64, 14( 310-VAM. 64, 14( 320-D. 165, 14( 320-P. 65, 14( 320-P. 65, 14( 320-P. 65, 14( 323 & 323T. 24-25, 74-75, 13( 324 & 324T. 74-75, 13( 325. 17, 20, 75, 77-78, 13( 326-AA3. 77-78, 13( 326-AA3. 77-78, 13( 328. 23, 77-78, 13( 329-A3, 333T. 24-25, 74-75, 13( 329-A3, 333T. 24-25, 74-75, 13( 320-P. 16( 320-P. 165, 14( 321-P. 165, 14( 3221-P. 165, 14( 320-P. 165, 14( 320-P	310-DOLLY		.64. 1	
310-P. 64, 14( 310-PA. 64, 14( 310-VAM. 64, 14( 310-VAM. 64, 14( 310-VAM. 64, 14( 320-DOLLY. 14( 320-F. 65, 14( 320-P. 65, 14( 320-VAM. 65, 14( 320-VAM. 65, 14( 321-VAM. 65, 14( 322-VAM. 65, 14( 323-X-25, 74-75, 13( 324-X-25, 74-75, 13( 325-X-27-78, 13( 326-AA3. 77-78, 13( 326-AA3. 77-78, 13( 326-AA3. 77-78, 13( 326-AA3-DK. 75, 77-78, 13( 333-X-25, 13( 334-X-25, 13( 335-X-25, 13( 336-X-37, 1	310-F		.64, 1	
310-PA 64, 14( 310-VAM 64, 14( 310-VAM-A 64, 14( 320-DOLLY 14( 320-F 65, 14( 320-P 65, 14( 320-P 65, 14( 323 & 323T 24-25, 74-75, 13( 324 & 324T 74-75, 13( 325 17, 77-78, 13( 326-AA3 77-78, 13( 336-AA3 77-78, 13( 346-AA3 7	31U-FA		.64, 1	
310-VAM	310-P		.64, 1	
310-VAM-A 64, 14( 320-DOLLY 14( 320-P 65, 14( 320-P 65, 14( 320-VAM 65, 14( 320-VAM 65, 14( 323-X-15, 13( 324-X-15, 13( 325-X-15, 13( 325-X-15, 13( 325-X-15, 13( 325-X-15, 13( 326-AA3 77-78, 13( 326-AA3 77-78, 13( 326-AA3-DK 75, 77-78, 13( 333-X-15, 13( 333-X-15, 13( 334-X-15, 13( 335-X-15, 13( 336-X-15, 13( 336-X-15, 13( 336-AA3-DK 77-78, 13( 336-AA	31U-PA			
320-DOLLY	310-VAM			40
320-F 65, 14( 320-P 65, 14( 320-VM 65, 14( 323 & 323T 24-25, 74-75, 13( 324 & 324T 74-75, 13( 325 17, 20, 75, 77-78, 13( 326-M3 77-78, 13( 326-DK 77-78, 13( 326-DK 75, 77-78, 13( 328 23, 77-78, 13( 328 23, 77-78, 13( 328 333T 24-25, 74-75, 13( 338 & 333T 24-25, 74-75, 13( 334 & 334T 74-75, 13( 335 23, 77-78, 13( 336 77-78, 13( 336-M3 77-78, 13( 336-M3) 77-78, 13				40
320-P				
320-VAM	32U-F		.65, 1	
324 & 324T	32U-P		.65, 1	
324 & 324T	32U-VAM		.65, 1	40
326-AA3	323 & 323124-25,	/4	-/5, 1	
326-AA3	324 & 3241	./4	-/5, 1	33
333 & 3331 24-25, 74-75, 13: 334 & 334T 74-75, 13: 335 23, 77-78, 13: 336 77-78, 13: 336-AA3 77-78, 13: 336-AA3-DK 77-78, 13	3231/, 20, /5,	11	-/ŏ, ]	<u>ار</u>
333 & 3331 24-25, 74-75, 13: 334 & 334T 74-75, 13: 335 23, 77-78, 13: 336 77-78, 13: 336-AA3 77-78, 13: 336-AA3-DK 77-78, 13	326 4 75	 77	l	
333 & 3331 24-25, 74-75, 13: 334 & 334T 74-75, 13: 335 23, 77-78, 13: 336 77-78, 13: 336-AA3 77-78, 13: 336-AA3-DK 77-78, 13	326-AA3	77	-10, I	
333 & 3331 24-25, 74-75, 13: 334 & 334T 74-75, 13: 335 23, 77-78, 13: 336 77-78, 13: 336-AA3 77-78, 13: 336-AA3-DK 77-78, 13	320-HA3	. 1 (	-10, I	
333 & 3331 24-25, 74-75, 13: 334 & 334T 74-75, 13: 335 23, 77-78, 13: 336 77-78, 13: 336-AA3 77-78, 13: 336-AA3-DK 77-78, 13	326-AA2-DV 75	.11.	70, I	
333 & 3331 24-25, 74-75, 13: 334 & 334T 74-75, 13: 335 23, 77-78, 13: 336 77-78, 13: 336-AA3 77-78, 13: 336-AA3-DK 77-78, 13	320-AA3-UN	77	70, I	
335 23, 77-78, 13; 336 777-78, 13; 336-AA3 77-78, 13; 336-AA3-DK 77-78, 13;	320	7/	-10, I	
335 23, 77-78, 13; 336 777-78, 13; 336-AA3 77-78, 13; 336-AA3-DK 77-78, 13;	234 8. 224T	74	-75 1	
33677-78, 132 336-AA377-78, 132 336-AA3-DK77-78. 132	225 22	.14 77	-13, I	
336-AA377-78, 132 336-AA3-DK77-78. 132	23,	77	-10, I	ა∠ ვე
336-AA3-DK	336-443	77	-70, I	
336-DK77-78, 132	JULIANO		-10, I	
200 Dr11-10, 100	336-003-DK	77	-70 1	/
	336-AA3-DK	.,, .77.	-78, 1	32
23, 11-10, 132	336-AA3-DK	.,, .77 .77 .77	-78, 1 -78, 1	32

3-VAM	56-57, 123 56-57, 123	5514233, 5514430-33,
4	33-35, 58, 124	551458, 9,
4-CAS	142	55148
	58, 124	55153
	22, 58, 124	5515033,
	56-57, 123	5515133,
	56-57, 123	5515233,
7	56-57, 123	55165
7-VAM	56-57, 123	5517538-39,
	58, 124	5517730-33, 37,
8-VAM	58, 124	5518539,
	22, 58, 124	55196
9	56-57, 123	5521539,
9-VAM	56-57, 123	5521832-33,
0	33, 59, 124	5521932-33,
	33, 59, 124	5522032-33,
	33, 59, 142	5522132-33,
	17, 59, 124	5522232-33,
	59, 124	5522332-33,
0	12, 21, 52-53, 122	5522430-33,
	55, 122	5522830-33,
	12, 54, 122	5523032,
	12, 54-55, 122	5524433,
	79, 134	55245
	79, 134	55246
	79, 134	5524834-34,
	88, 134	5526034-34,
	56, 123	5527538-39,
	88, 134	5528539,
/-L⊼ o I V	87, 134	5529024, 25,
0-LX	87, 134	55292 24, 25,
ช-LX กเ	87, 134 17, 87, 134	5529324, 25,
		5529424, 25, 5529624, 25,
	17, 87, 134	55210
J-L 6-I Y	87, 134 86, 92-93, 135	55310
	16, 92-93, 135	5531226-27, 55-56, 5531326, 27,
, -∟∧ 8-I Y	92-93, 135	5531426, 27,
u-∟∧ N_I	82-93, 135	5531626, 27, 57,
U-L 1₋I Y	86, 92-93, 135	55501
1-Ι Υ-ΔΔ	92-93, 135	55502
	92-93, 135	55503
	89, 135	55504 10-11, 50,
	89, 135	55505
0-I	8-9, 90, 136	55CAS32,
1-L	90, 136	55CPU32,
5-L	8-9, 90, 136	55KBS32,
	81, 136	6612014-15,
	81, 136	6614014-15,
	80, 136	6615014-15,
	13, 80, 136	6618014-15,
1-F	80. 136	6620014-15,
1-L	13, 29, 80, 136	6624214-15,
5-F	80, 136	6624814-15,
5-L	13, 80, 136	6626614-15,
6	78. 137	6630014-15,
0	81, 137	6634814-15.
1	19, 78, 137	6636014-15,
0	32, 78, 137	6636614-15.
Ó	86, 138	66366 L&R14-15,
1	16-17, 81, 138	6651014, 15, 63,
4	15, 30-32, 82, 138	66745 14, 15,
5	82. 108	66746 14. 15.
0	79. 138	7726612,
0	79, 138	77348
0	86, 91, 139	77360
0	139	7736613.
0-AA6	84, 139	77366 L&R13,
O-HF-CASTER	142	77372
ÿ	85, 139	CBLT24RD22,
I	85, 139	CBLT24SQ22,
U-L	85, 86, 139	CBLT30RD22,
I	10, 50-51,122	CBLT30SQ22,
۷	10, 50-51,122	CBLT-BASE22,
۷	66, 99, 128	CCLT24RD22, 23,
Z-UK	66, 128	CCLT24SQ22, 23,
2-VAIVI	66, 128	CCLT30RD22, 23,
	66, 128	CCLT30SQ22, 23,
J	67, 128	CFT24RD22,
IU	12, 21, 52, 55, 106	CFT24SQ22,
۱۷ ۱۸	12, 21, 52, 55, 106 21, 53, 106	CFT30RD22,
14	21, 53, 106	CFT30SQ22,
10	21, 54, 106	CFTBASE22,
	33, 112	ET20209, 20,
	30, 110	ET2040
106	. 25, 30-33, 36-37, 114	ET303017
107	30-33. 112	FT36RD23,
111	33, 36, 113	FT36SQ23,
116		FT42RD23,
118	16, 104	FT42SQ23,
125	10-11, 50, 101	FTBASE23,
129	17, 31, 104	GB
135	33, 112	HF-CASTER
100	33, 110	LAN3618

.IB48	21 61	7, 1
T36R	) )	
	\))	
T42S	1	21.
TBAS	-Large2 -Small2	3, I 3. 1
<b>MT36</b>	D2	3, 1
	Q2 D2	3, 1 3. 1
<b>IT42</b>	Q2	3, 1
	E2	
1102	42-4	3, 1
	42-4 42-4	
IB-3	40-4	1, 1
	40-4 40-4	1, 1 1, 1
	40-4	i, i 1, 1
	40-4	1, 1 1, 1
IGT-1	42-4	3. 1
IGT-2	42-4	3, 1
472t 94731	3 3	8, 1 8. 1
4737	3	8, 1
94748 94760	3 3	
6325	3	8, 1
6331 6337	3 3	
6348	3	8. 1
G296	28, 2	9, 1 9, 1
G297	28. 2	9. 1
G297	-228, 2	9, 1
	53 13	
G473	73	8, 1
PG474 PG476	33 )3	
G63	3	8, 1
2G632	53 13	8, 1 8. 1
PG633	73	8, 1
G634		
OST4	)3 73	
	33 3	
1X1	eries3 eries3	7, 1 7. 1
11X2	eries3	7, 1 7, 1
₹1X4	eries3	7, 1
32X2	eries3 eries3	7. 1
₹2X3	eries3	7. 1
12X4 12X5	eries3 eries3	71
33672	189	8, 1 <sub>4</sub>
3672 34872	24	8, 1, 8, 1,
34872	249	8, 1
HCA	T18369 T18489	9, 1
SHCA	T18609	9, 1
SHCA	T24369 T24489	9, 1
SHCA	T24609	9, 1
SHCA	T24729	9, 1
1X2	eries3 eries3	6 1
1X3	eries3	6. 1
1 X 4 1 X 5	eries3 eries3	ս, 1 6. 1
2X2	eries3	6, 1
2X3	eries3 eries3	ช่, 1 6 1
2X5	eries3	6, 1
3672	ИВ	1
4896	RT11 MB 1	o, 1 17,1
74896	RT	61
ABLE	204020, 56-5	7 1 7 1
ABLE	204020, 56-5 803020, 56-5 817, 18, 1	7 1
JT244 JT246	o17, 18, 1 )17. 18. 1	ษ, 1 9. 1
JT304	)17, 18, 1 317, 18, 1	9, 1
) 1306 Vire 9	)17, 18, 1 helving Accessories	ษ, 1 95-
V	5 Lite	9 <b>4</b> -

CAT-2012 146 147



Visit us at ofminc.com





Twitter with us on twitter at twitter.com/ofminc









Watch us on YouTube at youtube.com/ofminc Follow us on facebook at facebook.com/ofminc





161 Tradition Trail Holly Springs, NC 27540 800.520.7471 • 919.303.6389 fax: 919.362.4765 • www.ofminc.com